



Who We Are

GGB helps create a world of motion with minimal frictional loss through plain bearing and surface engineering technologies. With R&D, testing and production facilities in the United States, Germany, France, Brazil, Slovakia and China, GGB partners with customers worldwide on customized tribological design solutions that are efficient and environmentally sustainable. GGB's engineers bring their expertise and passion for tribology to a wide range of industries, including automotive, aerospace and industrial manufacturing. To learn more about tribology for surface engineering from GGB, visit www.ggbearings.com.

Our products are used in tens of thousands of critical applications every day on our planet. It is always our goal to provide superior, high-quality solutions for our customers' needs, no matter where those demands take our products. From space vehicles to golf carts and virtually everything in between; we offer the industry's most extensive range of high performance, maintenance-free bearing solutions for a multitude of applications:

- Aerospace - Construction - Fluid Power - Mining - Railway

- Agricultural - E-Mobility - Industrial - Oil & Gas - Recreation

- Automotive - Energy - Medical - Primary Metals

The GGB Advantage





LOWER SYSTEM COST

GGB bearings reduce shaft costs by eliminating the need for hardening and machining grease paths. Their compact, one-piece construction provides space and weight savings and simplifies assembly.



LOW-FRICTION, HIGH WEAR RESISTANCE

Low coefficients of friction eliminate the need for lubrication, while providing smooth operation, reducing wear and extending service life. Low-friction also eliminates the effects of stick-slip or "stiction" during start up.



MAINTENANCE-FREE

GGB bearings are self-lubricating, making them ideal for applications requiring long bearing life without continuous maintenance, as well as operating conditions with inadequate or no lubrication.



ENVIRONMENTAL

Greaseless, lead-free GGB bearings comply with increasingly stringent environmental regulations such as the EU RoHS directive restricting the use of hazardous substances in certain types of electrical and electronic equipment.



CUSTOMER SUPPORT

GGB's flexible production platform and extensive supply network assure quick turnaround and timely deliveries. In addition, we offer local applications engineering and technical support.





The Highest Standards in Quality

Our world-class manufacturing plants in the United States, Brazil, China, Germany, France and Slovakia are certified in quality and excellence according to ISO 9001, IATF 16949, ISO 14001 and ISO 45001. This allows us to access the industry's best practices while aligning our management system with global standards.

For a complete listing of our certifications, please visit our website: www.ggbearings.com/en/certificates

Tribology at GGB

BY MAKING ADVANCEMENTS IN THE FIELD OF TRIBOLOGY, WE CAN:

- Reduce/control friction, decrease wear, increase lifetime and durability Lower overall operating cost
- Reduce energy losses Make our world a little greener
- Reduce/control stick-slip, improve precision and reduce noise Keep people safe, improve comfort and quality of life

















Overview of Coatings, Bearing Materials & Accessory Products

TRIBOLOGICAL COATINGS

PRODUCT NAME	POLYMER COATINGS	WORKING CONDITIONS	PAGE
TriboShield®TS225	TriboShield coatings are applied directly to the customer's part	low-friction, low to medium loads	8
TriboShield®TS650	TriboShield coatings are applied directly to the customer's part	low friction, lubricated conditions	9
TriboShield®TS651	TriboShield coatings are applied directly to the customer's part	low-friction, up to moderately high loads	10
TriboShield TS652	TriboShield coatings are applied directly to the customer's part	low friction, corrosion resistant	11
TriboShield®TS741	TriboShield coatings are applied directly to the customer's part	low-friction, moderate up to high loads	12
TriboShield®TS742	TriboShield coatings are applied directly to the customer's part	low friction, high load applications	13
TriboShield®TS801	TriboShield coatings are applied directly to the customer's part	low friction, high temperature applications	14

TRIBOLOGICAL BEARINGS

PRODUCT NAME	METAL-POLYMER BEARINGS	WORKING CONDITIONS	PAGE
DP4®	Steel + Porous Bronze Sinter + PTFE + Fillers	self-lubricating, low-maintenance	15
DP4-B	Bronze + Porous Bronze Sinter + PTFE + Fillers	self-lubricating, corrosion-resistant	16
<u>DU</u> ®	Steel + Porous Bronze Sinter + PTFE + Pb	self-lubricating	17
DU-B	Bronze + Porous Bronze Sinter + PTFE + Pb	self-lubricating, corrosion-resistant	18
DP10	Steel + Porous Bronze Sinter + PTFE + Solid Lubricants	self-lubricating, low-maintenance	19
<u>DP11</u>	Steel + Porous Bronze Sinter + PTFE + Solid Lubricants + Fillers	self-lubricating, low-maintenance	20
DP31	Steel + Porous Bronze Sinter + PTFE + Fluoropolymer + Fillers	low-maintenance	21
DX ®	Steel + Porous Bronze Sinter + POM with Lubrication indents	low-maintenance, machinable	22
DX®10	Steel + Porous Bronze Sinter + High Tech Polymer with Lubrication indents	low-maintenance, machinable	23
HI-EX®	Steel + Porous Bronze Sinter + PEEK + PTFE + Fillers	low-maintenance, machinable	24
DTS10®	Steel + Porous Bronze Sinter + PTFE + Fillers	low-maintenance, machinable	25
DS	Steel + Porous Bronze Sinter + POM Modified	self-lubricating, low-maintenance	26

5

Overview of Coatings, Bearing Materials & Accessory Products

PRODUCT NAME	ENGINEERED PLASTIC BEARINGS	WORKING CONDITIONS	PAGE
EP®	PPA + Solid Lubricant + Fillers	self-lubricating	27
EP®12	POM + Solid Lubricant	self-lubricating	28
EP®15	POM + Solid Lubricant	self-lubricating	29
EP®22	PBT + Solid Lubricant	self-lubricating	30
EP®30	PA 6.6 + AF + Solid Lubricant	self-lubricating	31
EP®43	PPS + Solid Lubricant + Fillers	self-lubricating	32
EP®44	PPS + Solid Lubricant + Fillers	self-lubricating	33
EP®63	PEEK + Solid Lubricant + Fillers	self-lubricating	34
EP®64	PEEK + Solid Lubricant + Fillers	self-lubricating	35
KA Glacetal	POM	self-lubricating, low-maintenance	36
Multilube	POM + Solid Lubricant + Fillers	self-lubricating	37

PRODUCT NAME	FIBER REINFORCED COMPOSITE BEARINGS	WORKING CONDITIONS	PAGE
GAR-MAX®	Continuous wound PTFE and high-strength fibers encapsulated in an internally lubricated, high temperature filled epoxy resin sliding layer + continuous wound fiberglass encapsulated in a high temperature epoxy resin	self-lubricating	38
GAR-FIL	Proprietary filled PTFE tape liner + continuous wound fiberglass encapsulated in a high temperature epoxy resin	self-lubricating	39
HSG	Continuous wound PTFE and high-strength fibers encapsulated in an internally lubricated, high temperature filled epoxy resin sliding layer + continuous wound fiberglass encapsulated in a high temperature epoxy resin	self-lubricating	40
MLG	Continuous wound PTFE and high-strength fibers encapsulated in an internally lubricated, high temperature filled epoxy resin sliding layer + continuous wound fiberglass encapsulated in a high temperature epoxy resin	self-lubricating	41
НРМ	Continuous wound PTFE and high-strength fibers encapsulated in an internally lubricated, high temperature filled epoxy resin sliding layer + continuous wound fiberglass encapsulated in a high temperature epoxy resin	self-lubricating	42
HPMB [®]	Machinable continuous wound PTFE and high-strength fibers encapsulated in an internally lubricated, high temperature filled epoxy resin sliding layer + continuous wound fiberglass encapsulated in a high temperature epoxy resin	self-lubricating	43
HPE	Proprietary filled PTFE tape liner + continuous woven cloth laminate impregnated and cured with epoxy resin	self-lubricating	44
GGB- MEGALIFE®XT	Proprietary filled PTFE tape liner on both sides + continuously woven layer of filament glass fiber encapsulated in a high temperature epoxy resin	self-lubricating	45
Multifil	PTFE + proprietary filler system	self-lubricating	46
SBC with GAR-MAX®	Composite material with sealing SBC bearings are available with GAR-MAX are sealed to exclude containments. SBC are optionally available with a steel outer shell.	self-lubricating, low-maintenance	47
SBC with HSG	Composite material with sealing SBC bearings are available with HSG are sealed to exclude containments. SBC are optionally available with a steel outer shell.	self-lubricating, low-maintenance	48

f

PRODUCT NAME	METAL & BIMETAL BEARINGS	WORKING CONDITIONS	PAGE
GGB-CSM [®]	Powder metallurgical monometallic bearing material (bronze, nickel or iron-based) + solid graphite lubricant, MoS ₂	self-lubricating	49
GGB-CBM®	Thin walled powder metallurgical bimetal bearing material stainless steel, carbon steel or bronze with bronze + based backing): + solid graphite lubricant	self-lubricating	50
GGB-BP25	Sintered bronze impregnated with oil, similar to SINT A 50, impregnation group 1	self-lubricating	51
GGB-FP20	Steel alloy sinter impregnated with oil, similar to SINT A 10, impregnation group 1 $$	self-lubricating	52
GGB-S016	Sintered steel alloy impregnated with oil	self-lubricating	53
GGB-SHB®	Case hardened steel bearings for lubricated applications	conventional lubrication	54
AuGlide [®]	Steel backing and lead-free bronze overlay	low-maintenance	55
SY	Steel backing and leaded bronze overlay + CuPb10Sn10	low-maintenace	56
<u>SP</u>	Steel backing and leaded bronze overlay + CuPb26Sn2	low-maintenance	57
GGB-DB®	Dry bearing material: cast bronze + solid lubricant inserts	self-lubricating	58

ACCESSORY PRODUCTS

PRODUCT NAME	BEARING ASSEMBLIES	PAGE
UNI	Self-aligning bearing housings	59
MINI	Self-aligning bearing housings	60
EXALIGN®	Self-aligning bearing housings	61

ADDITIONAL INFORMATION	PAGE
Technical Data Sheet	62
Product Information / Fabrication	63

TriboShield®TS225 Polymer Coating



NANOSTRUCTURED COATING FOR LOW TO MEDIUM LOADS

TS225 is based on a nanostructured thermoset polymer designed for low-friction and high wear resistance at low to medium loads in dry or lubricated conditions. TS225 is part of the standard TriboShield® product range.

UNIQUE CHARACTERISTICS

- Excellent friction at high sliding speeds
- Very good friction in lubricated conditions
- Applicable to heat-sensitive substrates
- High surface hardness

BEARING PROPERTIES	UNITS	VALUE
GENERAL		
Color		Black
Max. continuous service temperature	°C/°F	120 / 248
Max. short-term peak temperature	°C/°F	130 / 266

AVAILABILITY

TriboShield coatings are applied directly to the customer's part and are suitable for complex geometries as well as various substrates e.g. steel, stainless steel, Al, Ti, Mg, etc. They can be used for both interacting surfaces that are in relative motion


TYPICAL APPLICATIONS

- Piston skirts for internal combustion engines
- Garden and DYI tools

TRIBOMATE® UPGRADE AVAILABLE

Yes

TriboShield® Standard Product Range



TriboShield®TS650 Polymer Coating



HIGH PERFORMANCE POLYMER SURFACE **COATING FOR LUBRICATED APPLICATIONS**

TS650 is based on high-performance thermoplastics specifically designed for constant low friction from low to moderately high loads in lubricated conditions.

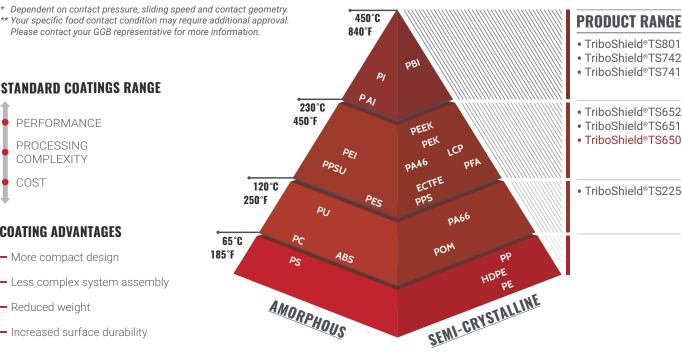
Highly suitable for process fluid or water lubricated contacts. TS650 is part of the standard TriboShield® product range.

UNIQUE CHARACTERISTICS

- Excellent performance in lubricated conditions
- Excellent cavitation resistance
- Excellent wear resistance up to moderately high loads
- Good performance in contaminated environment

BEARING PROPERTIES	UNITS	VALUE
GENERAL		
Color		Dark grey
Max. continuous service temperature	°C/°F	260 / 500
Max. short-term peak temperature	°C/°F	280 / 536
Friction coefficient, typical range*		0.08 - 0.35
Food contact compliant**		Yes

TriboShield® Standard Product Range



STANDARD COATINGS RANGE **PERFORMANCE PROCESSING** COMPLEXITY COST

COATING ADVANTAGES

- More compact design
- Less complex system assembly
- Reduced weight
- Increased surface durability

AVAILABILITY

TriboShield coatings are applied directly to the customer's part and are suitable for complex geometries as well as various substrates e.g. steel, stainless steel, Al, Ti, Mg, etc. They can be used for both interacting surfaces that are in relative motion.

TYPICAL APPLICATIONS

- Hydraulic pumps and motors
- Hydraulic cylinders
- Fluid valves
- Thrust surfaces in gearboxes

TRIBOMATE® UPGRADE AVAILABLE

Yes

TriboShield®TS651 Polymer Coating



HIGH PERFORMANCE LOW-FRICTION COATING

TS651 is based on high-performance thermoplastics specifically designed for constant low-friction from low to moderately high loads in dry or lubricated conditions. Highly suitable for highfrequency/ low amplitude (HFLA) applications, particularly in dry conditions. TS651 is part of the standard TriboShield® product range.

UNIQUE CHARACTERISTICS

- Excellent performance in dry conditions
- Good performance in lubricated condition
- Very low stick-slip characteristic
- Excellent wear resistance up to moderately high loads

BEARING PROPERTIES	UNITS	VALUE
GENERAL		
Color		Dark brown
Max. continuous service temperature	°C/°F	260 / 500
Max. short-term peak temperature	°C/°F	280 / 536
Friction coefficient, typical range*		0.06 - 0.30
Food contact compliant**		Yes

AVAILABILITY

TriboShield coatings are applied directly to the customer's part and are suitable for complex geometries as well as various substrates e.g. steel, stainless steel, Al, Ti, Mg, etc. They can be used for both interacting surfaces that are in relative motion.

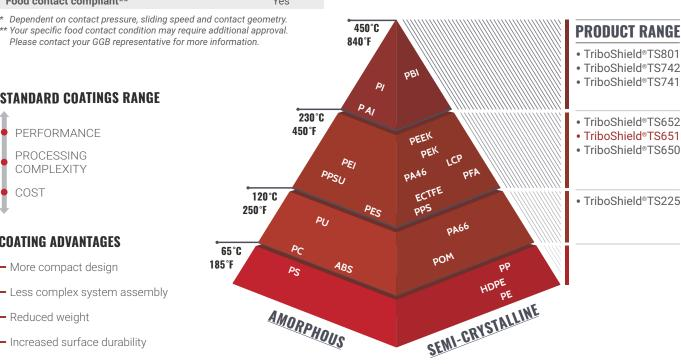
TYPICAL APPLICATIONS

- Solenoid armatures
- Seat mechanisms, struts and shock absorbers...
- Compressors and radial piston pumps
- Hydraulic pumps and motors

TRIBOMATE® UPGRADE AVAILABLE

Yes

TriboShield® Standard Product Range



STANDARD COATINGS RANGE

PERFORMANCE PROCESSING COMPLEXITY COST

- More compact design
- Less complex system assembly
- Reduced weight
- Increased surface durability

TriboShield®TS652 Polymer Coating



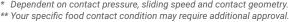
HIGH-PERFORMANCE POLYMER SURFACE COATING WITH LOW FRICTION AND INCREASED CORROSION RESISTANCE

TS652 is based on high-performance thermoplastics specifically designed for constant low friction in contaminated environments. Highly suitable for lubricated applications even in the presence of cavitation phenomena. TS652 is part of the specialized TriboShield® product range.

UNIQUE CHARACTERISTICS

- Excellent performance in lubricated conditions
- Food contact compliant
- Very good resistance to 3rd body particles

BEARING PROPERTIES	UNITS	VALUE	
GENERAL			
Color	Na	tural (beige), black	
Max. continuous service temperature	°C/°F	260 / 500	
Max. short-term peak temperature	°C/°F	280 / 536	
Friction coefficient, typical range*		0.06 - 0.30	
Food contact compliant**		Yes	
* Dependent on contact pressure sliding speed and contact geometry			



AVAILABILITY

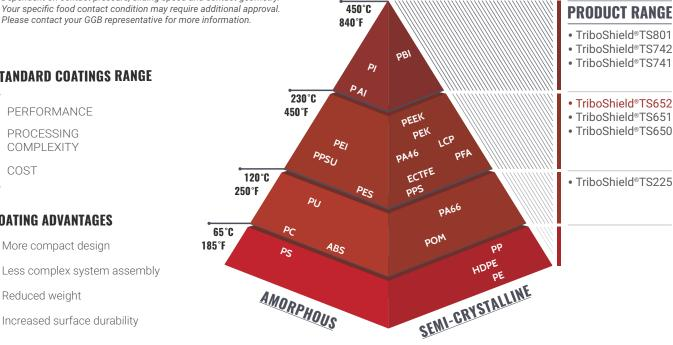
TriboShield coatings are applied directly to the customer's part and are suitable for complex geometries as well as various substrates e.g. steel, stainless steel, Al, Ti, Mg, etc. They can be used for both interacting surfaces that are in relative motion.

TYPICAL APPLICATIONS

- Mechanisms operating under:
 - Harsh chemical environments
 - Oil lubricated conditions
 - Starved lubrication conditions for transient periods
- Mechanisms in lubricated conditions undergoing cavitation
- Submerged parts requiring corrosion protection
- Mechanisms requiring lifetime lubrication in dry conditions

TRIBOMATE® UPGRADE AVAILABLE

TriboShield® Standard Product Range



STANDARD COATINGS RANGE

PERFORMANCE **PROCESSING COMPLEXITY** COST

- More compact design
- Less complex system assembly
- Reduced weight
- Increased surface durability

TriboShield®TS741 Polymer Coating



LOW-FRICTION COATING FOR HIGH LOADS APPLICATIONS

TS741 is based on high-performance thermoplastics specifically developed for demanding and heavy duty applications. Very high load bearing capacity and low-friction at moderate to high loads are some of its standout features. TS741 is part of the standard TriboShield® product range.

UNIQUE CHARACTERISTICS

- Very high load bearing capacity
- Excellent wear resistance and sliding properties
- Very low-friction in medium to high load conditions
- Very good non-stick properties

BEARING PROPERTIES	UNITS	VALUE
GENERAL		
Color		Black
Max. continuous service temperature	°C/°F	260 / 500
Max. short-term peak temperature	°C / °F	270 / 518
Friction coefficient, typical range*		0.04 - 0.25
Food contact compliant**		No

AVAILABILITY

TriboShield coatings are applied directly to the customer's part and are suitable for complex geometries as well as various substrates e.g. steel, stainless steel, Al, Ti, Mg, etc. They can be used for both interacting surfaces that are in relative motion.

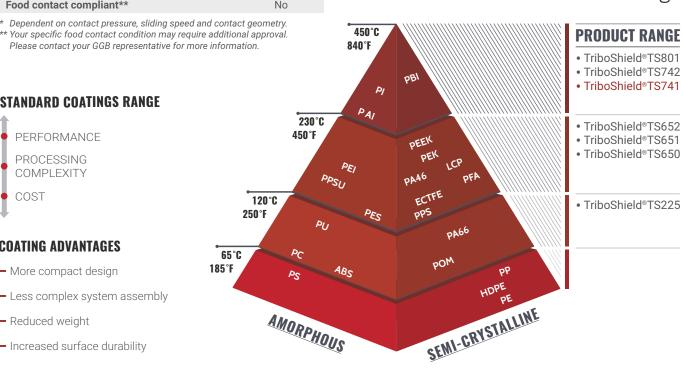
TYPICAL APPLICATIONS

- Highly loaded mechanisms
- Mechanisms requiring lifetime lubrication in dry conditions
- Submerged parts requiring corrosion protection
- Harsh chemical environments
- Braking systems, cutting blades...

TRIBOMATE® UPGRADE AVAILABLE

Yes

TriboShield® Standard Product Range



STANDARD COATINGS RANGE

PERFORMANCE PROCESSING COMPLEXITY COST

- More compact design
- Less complex system assembly
- Reduced weight
- Increased surface durability

TriboShield®TS742 Polymer Coating



LOW FRICTION POLYMER COATING FOR **HEAVY DUTY APPLICATIONS**

TS742 is based on latest generation high-performance thermoplastics, specifically developed for demanding and heavyduty applications. Extreme load bearing capacity and low friction at moderate to high loads are some of its standout features. TS742 is part of the standard TriboShield® product range.

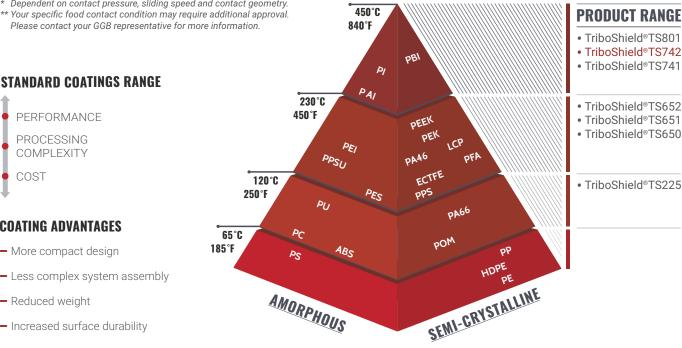
UNIQUE CHARACTERISTICS

- Extreme load bearing capacity
- Excellent wear resistance and sliding properties
- Very low friction in medium to high load conditions
- Anti-static

UNITS	VALUE
	Dark grey
°C/°F	260 / 500
°C/°F	270 / 518
	0.04 - 0.25
	Yes
	°C / °F



TriboShield® Standard Product Range



STANDARD COATINGS RANGE

PERFORMANCE PROCESSING COMPLEXITY COST

COATING ADVANTAGES

- More compact design
- Less complex system assembly
- Reduced weight
- Increased surface durability

TriboShield coatings are applied directly to the customer's part and are suitable for complex geometries as well as various substrates e.g. steel, stainless steel, Al, Ti, Mg, etc. They can be used for both interacting surfaces that are in relative motion.

TYPICAL APPLICATIONS

- Highly loaded mechanisms
- Mechanisms requiring lifetime lubrication in dry or lubricated conditions
- Fretting prevention
- Harsh chemical environments
- Mechanical couplings, linear guides, cutting tools, etc.

TRIBOMATE® UPGRADE AVAILABLE

Yes

TriboShield®TS801 Polymer Coating



POLYMER SURFACE COATING FOR HIGH TEMPERATURE OPERATION

TS801 is a low thickness polymer coating system with very high maximum service temperature. Wear resistance and load bearing capability are strong points of this coating system even at high operating temperature. The coating contains solid lubricants adapted to the maximum operating temperature. TS801 is part of the standard TriboShield® product range.

UNIQUE CHARACTERISTICS

- Very high service temperature
- High load bearing capability
- Excellent anti-seizure characteristics
- Low coating thickness

BEARING PROPERTIES	UNITS	VALUE
GENERAL		
Color		Dark grey
Max. continuous service temperature	°C/°F	400 / 752
Max. short-term peak temperature	°C/°F	450 / 842
Friction coefficient, typical range*		0.10 - 0.30

AVAILABILITY

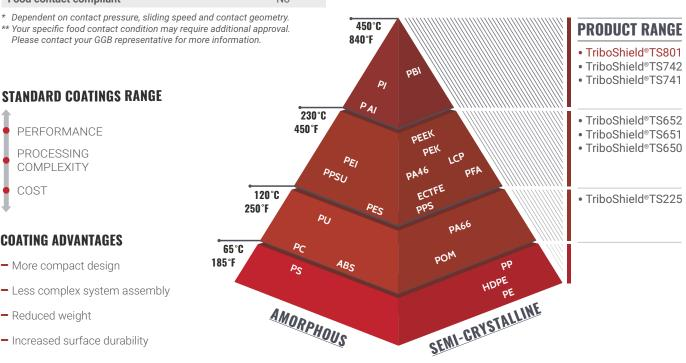
TriboShield coatings are applied directly to the customer's part and are suitable for complex geometries as well as various substrates e.g. steel, stainless steel, Al, Ti, Mg, etc. They can be used for both interacting surfaces that are in relative motion.

TYPICAL APPLICATIONS

- Metal processing tools
- High temperature valves

TRIBOMATE® UPGRADE AVAILABLE

TriboShield® Standard Product Range



STANDARD COATINGS RANGE

Food contact compliant**

PERFORMANCE PROCESSING COMPLEXITY COST

- More compact design
- Less complex system assembly
- Reduced weight
- Increased surface durability

DP4® Bearing Material



METAL-POLYMER ANTI-FRICTION PLAIN BEARINGS

CHARACTERISTICS

- DP4 anti-friction bushings offer good wear and low-friction performance over a wide range of loads, speeds and temperatures in dry running conditions
- Very good performance in lubricated applications
- Good performance in greased applications
- Suitable for linear, oscillating and rotating movements
- Lead-free material compliant to ELV, WEEE, and RoHS specifications
- Approved to standard DIN EN 1797: 2002-02 and ISO 21010: 2004-04 (Cryogenic Vessels – Gas/Material Compatibility) for piping, valves, fittings and other components in both gaseous and liquid oxygen for up to maximum temperature of 60°C and oxygen pressure of 25 bars. Contact GGB for further details.



AVAILABILITY

Bearing forms available in standard dimensions:

- Cylindrical bushesFlanged bushesFlanged washers
- Sliding platesThrust washers

Bearing forms made-to-order: Standard forms in special dimensions, half-bearings, special shapes obtained by stamping or deep drawing, bearings with locating notches, lubricant holes and machined/stamped grooves, customized bearing designs

APPLICATIONS

Automotive: Braking systems, clutches, gearbox and transmissions, hinges: door, bonnet, boot, cabriolet roof tops, pedals; pumps: axial piston, radial piston, gear and vane; seat mechanisms, steering systems, struts and shock absorbers, wiper systems, etc.

Industrial: Aerospace, agricultural equipment, construction equipment, food and beverage, material handling equipment, formingmachines: metal, plastic and rubber; office equipment, medical and scientific equipment, packaging equipment, pneumatic and hydraulic cylinders, pumps and motors, railroad and tramways, textile machinery, valves, etc.



OPERATING PERFORMANCE		
Dry	Good	
Oil lubricated	Very good	
Grease lubricated	Good	
Water lubricated	Fair	
Process fluid lubricated	Good	

FOR SUPERIOR PEFORMANCE	
Water lubricated	DP4-B

BEARING PROPERTIES		UNITS	VALUE
GENERAL			
Maximum load, p	Static Dynamic	N/mm² N/mm²	250 140
Operating temperature	Min Max	°C	-200 280
Coefficient of linear thermal expansion	Parallel to the surface Normal to the surface	10 ⁻⁶ /K 10 ⁻⁶ /K	11 30
DRY			
Maximum sliding speed, U		m/s	2.5
Maximum pU factor		N/mm ² x m/s	1.0
Coefficient of friction, f			0.04 - 0.25*
OIL LUBRICATED			
Maximum sliding speed, U		m/s	5.0
Maximum pU factor		N/mm ² x m/s	10.0
Coefficient of friction, f			0.02 - 0.08
RECOMMENDATIONS			
Shaft surface roughness, Ra	Dry Lubricated	μm μm	0.3 - 0.5 ≤ 0.05 - 0.4*
Shaft surface hardness	Unhardened acceptable, improved bearing life	НВ	> 200

^{*} Depending on operating conditions

DP4-B Bearing Material



METAL-POLYMER BRONZE BACKED PTFE PLAIN BEARINGS

CHARACTERISTICS

- Good wear and low-friction performance over a wide range of loads, speeds and temperatures in dry running conditions
- Very good performance in lubricated applications
- Good performance in greased applications
- Suitable for linear, oscillating and rotating movements
- Bronze back offers improved corrosion-resistance in humid/saline environments
- Lead-free material



AVAILABILITY

Bearing forms available in standard dimensions:

- Cylindrical bushes - Flanged bushes - Sliding plates

Bearing forms made-to-order: Standard forms in special dimensions, thrust washers, flanged-thrust washers, halfbearings, special shapes obtained by stamping or deep drawing, bearings with locating notches, lubricant holes and machined / stamped grooves

APPLICATIONS

Industrial: Aerospace, agricultural equipment, construction equipment, material handling equipment, forming machines metal, plastic and rubber; office equipment, medical and scientific equipment, packaging equipment, pneumatic and hydraulic cylinders, pumps and motors, railroad and tramways, textile machinery, valves, etc.

Others: Civil engineering, marine and offshore equipment, other applications in water or in outdoor environments, etc.



-1	Porous Bronze Sinter	

IPFR.	ATING	PERFO	RMANCE

Dry	Good
Oil lubricated	Very good
Grease lubricated	Good
Water lubricated	Good
Process fluid lubricated	Good

FOR SUPERIOR PEFORMANCE	
Water lubricated	DP4-B

BEARING PROPERTIES		UNITS	VALUE
GENERAL			
Maximum load, p	Static Dynamic	N/mm² N/mm²	140 140
Operating temperature	Min Max	°C	-200 280
Coefficient of linear thermal expansion	Parallel to the surface Normal to the surface	10 ⁻⁶ /K 10 ⁻⁶ /K	18 36
DRY			
Maximum sliding speed, U		m/s	2.5
Maximum pU factor		N/mm ² x m/s	1.0
Coefficient of friction, f			0.04 - 0.25*
OIL LUBRICATED			
Maximum sliding speed, U		m/s	5.0
Maximum pU factor		N/mm ² x m/s	10.0
Coefficient of friction, f			0.02 - 0.08*
RECOMMENDATIONS			
Shaft surface roughness, Ra	Dry Lubricated	μm μm	0.3 - 0.5 ≤ 0.05 - 0.4*
Shaft surface hardness	Unhardened acceptable, improved bearing life	НВ	> 200

^{*} Depending on operating conditions

DU® Bearing Material



METAL-POLYMER ANTI-FRICTION PLAIN BEARINGS

CHARACTERISTICS

- Very good wear and low-friction performance over a wide range of loads, speeds and temperatures in dry running conditions
- Suitable for lubricated applications
- Suitable for linear, oscillating and rotating movements

AVAILABILITY

Bearing forms available in standard dimensions:

- Cylindrical bushes Flanged bushes Flanged washers
- Sliding platesThrust washers

Bearing forms made-to-order: Standard forms in special dimensions, half-bearings, special shapes obtained by stamping or deep drawing, customized bearing designs

APPLICATIONS

Industrial: Aerospace, agricultural equipment, construction equipment, food and beverage, material handling equipment, forming machines: metal, plastic and rubber; office equipment, medical and scientific equipment, packaging equipment, pneumatic and hydraulic cylinders, pumps and motors, railroad and tramways, textile machinery, valves, etc.



OPERATING PERFORMANCE		
Dry	Very good	
Oil lubricated	Good	
Grease lubricated	Fair	
Water lubricated	Fair	
Process fluid lubricated	Fair	

FOR SUPERIOR / LEAD-FREE PEFORMANCE		
Dry	DP4 / DP11	
Oil lubricated	DP4 / DP31	
Grease lubricated	DP4 / DX	
Water lubricated	DP4-B	
Process fluid lubricated	DP4 /DP31	

BEARING PROPERTIES		UNITS	VALUE
GENERAL			
Maximum load, p	Static Dynamic	N/mm² N/mm²	250 140
Operating temperature	Min Max	°C	-200 280
Coefficient of linear thermal expansion	Parallel to the surface Normal to the surface	10 ⁻⁶ /K 10 ⁻⁶ /K	11 30
DRY			
Maximum sliding speed, U		m/s	2.5
Maximum pU factor		N/mm ² x m/s	1.8
Coefficient of friction, f			0.02 - 0.25*
OIL LUBRICATED			
Maximum sliding speed, U		m/s	5.0
Maximum pU factor		N/mm ² x m/s	5.0
Coefficient of friction, f			0.02 - 0.12
RECOMMENDATIONS			
Shaft surface roughness, Ra	Dry Lubricated	μm μm	0.3 - 0.5 ≤ 0.05 - 0.4*
Shaft surface hardness	Unhardened acceptable, improved bearing life	НВ	> 200

^{*} Depending on operating conditions

DU-B Bearing Material



METAL-POLYMER BRONZE BACKED PTFE PLAIN BEARINGS

CHARACTERISTICS

- Very good wear and low-friction performance over a wide range of loads, speeds and temperatures in dry running conditions
- Suitable for lubricated applications
- Suitable for linear, oscillating and rotating movements
- Bronze back offers improved corrosion-resistance in humid/saline environments
- Approved to standard EN1337-2 for structural bearings for civil engineering

AVAILABILITY

Bearing forms available in standard dimensions:


Cylindrical bushesFlanged bushesSliding plates

Bearing forms made-to-order: Standard forms in special dimensions, thrust washers, flanged-thrust washers, half-bearings, special shapes obtained by stamping or deep drawing, customized bearing designs

APPLICATIONS

Industrial: Aerospace, agricultural equipment, construction equipment, material handling equipment, forming machines -metal, plastic and rubber; office equipment, medical and scientific equipment, packaging equipment, pneumatic and hydraulic cylinders, pumps and motors, railroad and tramways, textile machinery, valves, etc.

Others: Marine and offshore equipment, other applications in water or in outdoor environments



OPERATING PERFORMANCE	
Dry	Very good
Oil lubricated	Good
Grease lubricated	Fair
Water lubricated	Good
Process fluid lubricated	Fair

FOR SUPERIOR / LEAD-FREE PEFORMANCE	
Dry	DP4-B
Oil lubricated	DP4-B
Grease lubricated	DP4-B
Water lubricated	DP4-B
Process fluid lubricated	DP4-B

BEARING PROPERTIES		UNITS	VALUE
GENERAL			
Maximum load, p	Static Dynamic	N/mm² N/mm²	140 140
Operating temperature	Min Max	°C	-200 280
Coefficient of linear thermal expansion	Parallel to the surface Normal to the surface	10 ⁻⁶ /K 10 ⁻⁶ /K	18 36
DRY			
Maximum sliding speed, U		m/s	2.5
Maximum pU factor		N/mm ² x m/s	1.8
Coefficient of friction, f			0.02 - 0.25*
OIL LUBRICATED			
Maximum sliding speed, U		m/s	5.0
Maximum pU factor		N/mm ² x m/s	5.0
Coefficient of friction, f			0.02 - 0.12
RECOMMENDATIONS			
Shaft surface roughness, Ra	Dry Lubricated	μm μm	0.3 - 0.5 ≤ 0.05 - 0.4*
Shaft surface hardness	Unhardened acceptable, improved bearing life	НВ	> 200

^{*} Depending on operating conditions

DP10 Bearing Material



METAL-POLYMER ANTI-FRICTION PLAIN BEARINGS

CHARACTERISTICS

- Good wear and low-friction performance over a wide range of loads, speeds and temperatures in dry running conditions
- Very good performance in lubricated applications particularly in marginally lubricated applications
- Suitable for linear, oscillating and rotating movements
- Lead-free material compliant to ELV, WEEE, and RoHS specifications







AVAILABILITY

Bearing forms available in standard dimensions:

- Cylindrical bushesFlanged bushes
- Sliding platesThrust washers

Bearing forms made-to-order: Standard forms in special dimensions, half-bearings, special shapes obtained by stamping or deep drawing, bearings with local notches, lubricant holes and machined/stamped grooves, customized bearing designs

APPLICATIONS

Automotive: Braking systems, clutches, hinges – door, bonnet, boot, cabriolet roof tops, pedals, pumps – axial, piston, gear, vane, seat mechanisms, steering systems, struts and shock absorbers, wiper systems, etc.

Industrial: Agricultural equipment, compressors – scroll and reciprocating, construction equipment, food and beverage, material handling equipment, forming machines – metal, plastic and rubber, office equipment, medical and scientific equipment, packaging equipment, pneumatic and hydraulic cylinders, pumps and motors, railroad and tramways, textile machinery, valves, etc.



OPERATING PERFO	RMANCE	
Dry		Good
Oil lubricated		Good
Grease lubricated	i	Fair
Water lubricated	Not recom	mended
Process fluid lub	ricated	Fair

FOR SUPERIOR PEFORMANCE		
Grease lubricated	DP4 / DX	
Water lubricated	DP4-B	
Process fluid lubricated	DP4 / DP31	

BEARING PROPERTIES		UNITS	VALUE
GENERAL			
Maximum load, p	Static Dynamic	N/mm² N/mm²	250 140
Operating temperature	Min Max	°C	-200 280
Coefficient of linear thermal expansion	Parallel to the surface Normal to the surface	10 ⁻⁶ /K 10 ⁻⁶ /K	11 30
DRY			
Maximum sliding speed, U		m/s	2.5
Maximum pU factor		N/mm ² x m/s	1.0
Coefficient of friction, f			0.03 - 0.25*
OIL LUBRICATED			
Maximum sliding speed, U		m/s	5.0
Maximum pU factor		N/mm ² x m/s	10.0
Coefficient of friction, f			0.02 - 0.08
RECOMMENDATIONS			
Shaft surface roughness, Ra	Dry Lubricated	μm μm	0.3 - 0.5 ≤ 0.05 - 0.4*
Shaft surface hardness	Unhardened acceptable, improved bearing life	НВ	> 200

^{*} Depending on operating conditions

DP11 Bearing Material



METAL-POLYMER ANTI-FRICTION PLAIN BEARINGS

CHARACTERISTICS

- Very good wear and low-friction performance over a wide range of loads, speeds and temperatures in dry running conditions
- Particularly suited to dry applications with high frequency and low amplitude oscillating movements
- Suitable for linear, oscillating and rotating movements
- Lead-free material compliant to ELV, WEEE, and RoHS specifications
- Approved to standard FMVSS 302 Federal Motor Vehicle Safety Standard concerning the flammability of materials used in the occupant compartments of motor vehicles









AVAILABILITY

Bearing forms made-to-order: Cylindrical bushes, flanged bushes, thrust washers, flanged-thrust washers, sliding plates, half-bearings, special shapes obtained by stamping or deep drawing, customized bearing designs

APPLICATIONS

Automotive: Belt tensioners, clutches, dual mass fly-wheels, pulley dampers, etc.

Industrial: Applications with high frequency and low amplitude oscillating movements



OPERATING PERFORMANCE		
Dry		Very good
Oil lubricated		Good
Grease lubricated	ı	Fair
Water lubricated	Not reco	ommended
Process fluid lub	ricated	Fair

FOR SUPERIOR PEFORMANCE		
Grease lubricated	DP4 / DX	
Water lubricated	DP4-B	
Process fluid lubricated	DP4 / DP31	

BEARING PROPERTIES		UNITS	VALUE
GENERAL			
Maximum load, p	Static Dynamic	N/mm² N/mm²	250 140
Operating temperature	Min Max	°C	-200 280
Coefficient of linear thermal expansion	Parallel to the surface Normal to the surface	10 ⁻⁶ /K 10 ⁻⁶ /K	11 30
DRY			
Maximum sliding speed, U		m/s	2.5
Maximum pU factor		N/mm ² x m/s	1.0
Coefficient of friction, f			0.04 - 0.25*
OIL LUBRICATED			
Maximum sliding speed, U		m/s	5.0
Maximum pU factor		N/mm ² x m/s	10.0
Coefficient of friction, f			0.02 - 0.08
RECOMMENDATIONS			
Shaft surface roughness, Ra	Dry Lubricated	μm μm	0.3 - 0.5 ≤ 0.05 - 0.4*
Shaft surface hardness	Unhardened acceptable, improved bearing life	НВ	> 200

^{*} Depending on operating conditions

DP31 Bearing Material



METAL-POLYMER HYDRODYNAMIC COMPOSITE BEARINGS

CHARACTERISTICS

- Excellent low-friction and wear resistance performance in lubricated applications
- Excellent flow erosion and cavitation resistance
- Very good fatigue strength
- Lead-free material compliant to ELV, WEEE, and RoHS specifications




AVAILABILITY

Bearing forms made-to-order: Cylindrical bushes, flanged bushes, thrust washers, flanged-thrust washers, sliding plates, half-bearings, bearings with locating notches, lubricant holes and machined/stamped grooves, customized bearing designs

APPLICATIONS

Automotive: Air conditioning compressors, gearbox and transmissions, heavy duty struts and shock absorbers, high performance pumps: axial piston, radial piston, gear, vane, etc.

Industrial: Compressors: scroll and reciprocating; pneumatic and hydraulic cylinders, high performance pumps axial piston, radial piston, gear, vane, etc.



OPERATING PERFORMANCE		
Dry	Fair	
Oil lubricated	Very good	
Grease lubricated	Fair	
Water lubricated	Fair	
Process fluid lubricated	Good	

FOR SUPERIOR PEFORMANCE		
Dry DP4 / DP11		
Grease lubricated	DP4 / DX	
Water lubricated DP4-E		

BEARING PROPERTIES		UNITS	VALUE
GENERAL			
Maximum load, p	Static Dynamic	N/mm² N/mm²	250 140
Operating temperature	Min Max	°C	-200 280
Coefficient of linear thermal expansion	Parallel to the surface Normal to the surface	10 ⁻⁶ /K 10 ⁻⁶ /K	11 30
OIL LUBRICATED			
Maximum sliding speed, U		m/s	10.0
Maximum pU factor		N/mm ² x m/s	10.0
Coefficient of friction, f			0.01 - 0.05
RECOMMENDATIONS			
Shaft surface roughness, Ra	a Lubricated	μm	≤ 0.05 - 0.4*
Shaft surface hardness	Unhardened acceptable, improved bearing life	НВ	> 200

^{*} Depending on operating conditions

DX® Bearing Material



METAL-POLYMER PLAIN BEARINGS GREASE LUBRICATED

CHARACTERISTICS

- Marginally lubricated bearing material for grease or oil lubricated applications
- Standard parts contain grease indents in the sliding layer; plain sliding layer available by request
- Optimum performance under relatively high loads and low speeds
- Suitable for linear, oscillating and rotating movements
- Wide range of parts available from stock



AVAILABILITY

Bearing forms available in standard dimensions:

- Cylindrical bushes - Thrust washers - Sliding plates


Bearing forms made-to-order: Standard forms in special dimensions, half-bearings, special shapes obtained by stamping, bearings with locating notches, lubricant holes and machined grooves, customized bearing designs

APPLICATIONS

Automotive: Steering gear, power steering, pedal bushes, seat slides, king-pin bushes, tailgate pivots, brake caliper bushes, etc.

Industrial: Mechanical handling and lifting equipment, machine slides, hydraulic cylinders, hydraulic motors, ski-lifts, pneumatic equipment, medical equipment, textile machinery, agricultural equipment, scientific equipment, etc.

MICROSECTION



Of Sliding layer
POM with or without Lubricant
Indents for
Machining
Porous Bronze
Sinter

Steel Backing

OPERATING PERFORMANCE	
Dry	Poor
Oil lubricated	Good
Grease lubricated	Very good
Water lubricated	Poor
Process fluid lubricated	Poor

FOR SUPERIOR PEFORMANCE

Dry GAR-MAX / HSG / GAR-FIL / MLG

Water lubricated HPM / HPF / DP4-B

Process fluid lubricated DP4 / HI-EX / GAR-FIL

BEARING PROPERTIES		UNITS	VALUE
GENERAL			
Maximum load, p	Static Dynamic	N/mm² N/mm²	140 140
Operating temperature	Min Max	°C	-40 130
Coefficient of linear thermal expansion	Parallel to the surface Normal to the surface	10 ⁻⁶ /K 10 ⁻⁶ /K	11 29
OIL LUBRICATED			
Maximum sliding speed, U		m/s	2.5
Maximum pU factor		N/mm ² x m/s	2.8
Coefficient of friction, f			0.06 - 0.12
RECOMMENDATIONS			
Shaft surface roughness, Ra		μm	≤ 0.4
Shaft surface hardness	Unhardened acceptable, improved bearing life	HB HB	> 200 > 350

^{*} Depending on operating conditions

DX®10 Bearing Material





METAL-POLYMER PLAIN BEARINGS GREASE LUBRICATED

CHARACTERISTICS

- Perfect for heavy duty and harsh environments
- Excellent chemical resistance
- Excellent erosion resistance
- Good fatigue strength
- Good wear performance
- Can be broached for tighter tolerance
- Lead-free material compliant to ELV, RoHS and WEEE specifications

AVAILABILITY

Bearing forms made-to-order: Cylindrical bushes, thrust washers, sliding plates, half-bearings, special shapes obtained by stamping, bearings with locating notches, lubricant holes and machined grooves, customized bearing designs

APPLICATIONS

General: Greased or oiled applications with high load, high temperature, and contamination; ideal for replacing bi-metal or bronze bushings to achieve improved wear performance

Automotive: King pins, oil pumps

Industrial: Piston pumps, agriculture equipment, construction, lift and cranes, small reciprocating bushing

MICROSECTION



Sliding layer
High-Tech
Polymer
with Lubricant
Indents
Porous Bronze
Sinter

Steel Backing

UPERATING PERFURMANCE	
Dry	Fair
Oil lubricated	Very good
Grease lubricated	Very good
Water lubricated	Poor
Process fluid lubricated	Fair

FOR SUPERIOR PEFORMANCE		
Dry	GAR-MAX / HSG / GAR-FIL / MLG	
Water lubricat	ed HPM / HPF / DP4-B	
Process fluid lubricated	DP4 / HI-EX / GAR-FIL	

BEARING PROPERTIES		UNITS	VALUE
GENERAL			
Maximum load, p	Static Dynamic	N/mm² N/mm²	250 140
Operating temperature	Min Max	°C	-40 175
GREASE LUBRICATED			
Maximum sliding speed, U		m/s	2.5
Maximum pU factor		N/mm ² x m/s	2.8
Coefficient of friction, f			0.01 - 0.10
OIL LUBRICATED			
Maximum sliding speed, U		m/s	10.0
Maximum pU factor		N/mm ² x m/s	2.8
Coefficient of friction, f			0.01 - 0.06
RECOMMENDATIONS			
Shaft surface roughness, Ra		μm	≤ 0.4
Shaft surface hardness	Normal For longer service life	HB HB	> 200 > 350

HI-EX® Bearing Material





CHARACTERISTICS

COMPOSITE BEARINGS

- Marginally lubricated bearing material with good wear resistance under thin film conditions
- Standard bearings supplied with indents for optimum retention and distribution of the lubricant over the sliding layer
- Available with non-indented overlay for hydrodynamic applications
- Rated for high temperature use up to 250°C / 480°F
- Suitable for use with low viscosity fluids
- Good chemical resistance
- Lead-free material compliant to ELV, RoHS and WEEE specifications




AVAILABILITY

Bearing forms made-to-order: Cylindrical bushes, thrust washers, sliding plates, half-bearings, special shapes obtained by stamping, bearings with locating notches, lubricant holes and machined grooves, customized bearing designs

APPLICATIONS

Automotive: Diesel fuel pumps, heavy duty brakes, heavy duty axles **Industrial:** Hydraulic motors, axial and radial piston pumps, agricultural equipment, wind energy equipment, yaw and teeter bearings



OPERATING PERFORMANCE	
Dry	Fair
Oil lubricated	Good
Grease lubricated	Very good
Water lubricated	Good
Process fluid lubricated	Good

FOR SUPERIOR PEFORMANCE		
Dry	GAR-MAX / HSG / GAR-FIL / MLG	

BEARING PROPERTIES		UNITS	VALUE
GENERAL			
Maximum load, p	Static Dynamic	N/mm² N/mm²	140 140
Operating temperature	Min Max	°C	-150 250
Coefficient of linear thermal expansion	Parallel to the surface Normal to the surface	10 ⁻⁶ /K 10 ⁻⁶ /K	11 29
GREASE LUBRICATED			
Maximum sliding speed, U		m/s	2.5
Maximum pU factor		N/mm ² x m/s	2.8
Coefficient of friction, f			0.08 - 0.12
OIL LUBRICATED			
Maximum sliding speed, U		m/s	10.0
Maximum pU factor		N/mm ² x m/s	10.0
Coefficient of friction, f			0.03 - 0.08
RECOMMENDATIONS			
Shaft surface roughness, Ra		μm	≤ 0.05 - 0.4*
Shaft surface hardness	Normal For longer service life	HB HB	> 200 > 350

^{*} Depending on operating conditions

DTS10® Bearing Material











METAL-POLYMER HYDRONAMIC COMPOSITE BEARINGS

CHARACTERISTICS

- The first polymer-lined bearing for lubricated conditions offering low-friction and high wear resistance that is designed to be machined on-site for tight tolerances
- Excellent wear resistance and low-friction in lubricated hydraulic applications
- Excellent chemical resistance, fatigue strength, cavitation and flow erosion resistance, and good behavior in dry start-up conditions
- A minimum overlay thickness of 0.1 mm permits, under carefully controlled conditions, machining of the assembled bore for improved dimensional tolerance and reduced geometric defects, while retaining a thin layer of PTFE sliding surface
- Compatible with most standard machining processes including turning, broaching, reaming, and milling
- Lead-free material compliant to ELV, RoHS and WEEE specifications

AVAILABILITY

Bearing forms made-to-order: Standard forms in special dimensions, half-bearings, special shapes obtained by stamping or deep drawing, bearings with locating notches, lubricant holes and machined/stamped grooves, customized bearing designs

APPLICATIONS

Industrial: Compressors: scroll and reciprocating, external and internal motors, external and internal pumps, vane pumps, axial and radial piston pumps, gerotor pumps, hydraulic cylinders



OPERATING PERFORMANCE	
Dry	Fair
Oil lubricated	Excellent
Grease lubricated	Fair
Water lubricated	Fair
Process fluid lubricated	Good

FOR SUPERIOR PEFORMANCE			
Dry	GAR-MAX / HSG / GAR-FIL / MLG		
Grease lubricated DX / DX10			
Water lubricated HPM / HPF / DP4-B			

BEARING PROPERTIES		UNITS	VALUE
GENERAL			
Maximum load, p	Static	N/mm²	140
Operating temperature	Min Max	°C	-200 280
FLUID LUBRICATED			
Maximum sliding speed, U		m/s	10.0
Maximum pU factor		N/mm ² x m/s	100*
Coefficient of friction, f			0.01 - 0.08
RECOMMENDATIONS			
Shaft surface roughness, Ra		μm	≤ 0.05 - 0.2*
Shaft surface hardness		НВ	> 200

^{*} Depending on operating conditions

DS Bearing Material



METAL-POLYMER SELF-LUBRICATING BEARINGS

CHARACTERISTICS

- Self-lubricating bearing material for operation in mixed film lubrication conditions
- Sliding layer is machinable (ca. 0.4 mm above bronze sinter layer)
- Resistant to fretting corrosion damage to the shaft under low amplitude oscillating movements
- Similar in performance to DX® but with lower friction

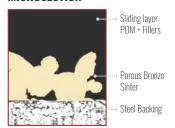


AVAILABILITY

Bearing forms made-to-order: Cylindrical bushes, thrust washers, sliding plates, half-bearings, special shapes obtained by stamping, customized bearing designs

APPLICATIONS

Automotive: Steering gear, power steering, pedal bushes, seat slides, king-pin bushes, tailgate pivots, brake caliper bushes, etc. **Industrial:** Mechanical handling and lifting equipment, machine slides, hydraulic cylinders, hydraulic motors, ski lifts, pneumatic equipment, medical equipment, textile machinery, agricultural equipment, scientific equipment, etc.



OPERATING PERFORMANCE			
Dry	Good		
Oil lubricated	Very good		
Grease lubricated	Very good		
Water lubricated	Poor		
Process fluid lubricated	Poor		

FOR SUPERIOR PEFORMANCE		
Water lubricated	HPM / HPF / DP4-B	
Process fluid lubricated	DP4 / GAR-FIL / HI-EX	

BEARING PROPERTIES		UNITS	VALUE
GENERAL			
Maximum load, p	Static Dynamic	N/mm² N/mm²	110 45
Operating temperature	Min Max	°C °C	-60 130
DRY			
Maximum sliding speed, U		m/s	1.5
Maximum pU factor		N/mm ² x m/s	1.4
Coefficient of friction, f			0.15 - 0.3
GREASE LUBRICATED			
Maximum sliding speed, U		m/s	2.5
Maximum pU factor		N/mm ² x m/s	2.8
Coefficient of friction, f			0.05 - 0.1
OIL LUBRICATED			
Maximum sliding speed, U		m/s	10.0
Maximum pU factor		N/mm ² x m/s	10.0
Coefficient of friction, f			0.03 - 0.08
RECOMMENDATIONS			
Shaft surface roughness, Ra		μm	≤ 0.4
Shaft surface hardness	Normal For longer service life	HB HB	> 200 > 350

EP® Bearing Material



SELF-LUBRICATING ENGINEERED PLASTIC BEARINGS

CHARACTERISTICS

- Good bearing performance in dry working conditions
- Good bearing performance in lubricated or marginally lubricated applications
- Corrosion-resistant in humid/saline environments
- Very good price performance ratio
- Very good weight performance ratio
- Within injection moulding tool feasibility unlimited dimensions and design features
- Compliant to ELV, WEEE and RoHS specifications







AVAILABILITY

Bearing forms available in standard dimensions:


Plain cylindrical bushes
 Plain flanged bushes

Bearing forms made-to-order: Standard forms in special dimensions, thrust washers, half-bearings, sliding plates, customized bearing designs

APPLICATIONS

General: Generally applicable within the limits of the material properties

Industrial: Medical equipment, awnings and blinds, scientific equipment, gaming equipment, office equipment, etc.



RMANCE
Good
Good
Good
Fair
Good after resistance testing

FOR SUPERIOR PEFORMANCE	
Water lubricated	EP22

BEARING PROPERTIES		UNITS	VALUE
GENERAL			
Maximum load, p	Static Dynamic	N/mm² N/mm²	80 40
Operating temperature Min Max		°C	-40 140
Coefficient of linear thermal expansion		10 ⁻⁶ /K	22
DRY			
Maximum sliding speed, U		m/s	1.0
Maximum pU factor	for $A_H/A_C = 5$ for $A_H/A_C = 10$ for $A_H/A_C = 20$	$N/mm^2 x m/s$ $N/mm^2 x m/s$ $N/mm^2 x m/s$	0.06 0.24 1.00
Coefficient of friction, f			0.15 - 0.3
RECOMMENDATIONS			
Shaft surface roughness, Ra		μm	0.2 - 0.8
Shaft surface hardness		HV	> 200

EP®12 Bearing Material









SELF-LUBRICATING ENGINEERED PLASTIC BEARINGS

CHARACTERISTICS

- Good bearing performance in dry working conditions
- Good bearing performance in lubricated or marginally lubricated applications
- Corrosion-resistant in humid/saline environments
- Very good price performance ratio
- Very good weight performance ratio
- Within injection moulding tool feasibility unlimited dimensions and design features
- Compliant to ELV, WEEE and RoHS specifications

AVAILABILITY

Bearing forms made-to-order: Cylindrical bushes, flanged bearings, thrust washers, sliding plates, half-bearings, customized bearing designs

APPLICATIONS

General: Generally applicable within the limits of the material properties

Industrial: Domestic appliances, furniture, office equipment, sports equipment and many more



OPERATING PERFORMANCE		
Very good		
Good		
Good		
Fair		
Good after resistance testing		

FOR SUPERIOR PEFORMANCE	
Water lubricated	EP22

BEARING PROPERTIES		UNITS	VALUE
GENERAL			
Maximum load, p	Static	N/mm²	65
Operating temperature	Min Max	°C °C	-40 125
Coefficient of linear thermal expansion		10 ⁻⁶ /K	120
DRY			
Maximum sliding speed, U		m/s	1.0
Maximum pU factor	for $A_H/A_C = 5$ for $A_H/A_C = 10$ for $A_H/A_C = 20$	$N/mm^2 x m/s$ $N/mm^2 x m/s$ $N/mm^2 x m/s$	0.04 0.09 0.18
Coefficient of friction, f			0.18 - 0.3
RECOMMENDATIONS			
Shaft surface roughness, Ra		μm	0.1 - 0.5
Shaft surface hardness		HV	> 200

EP®15 Bearing Material





CHARACTERISTICS

- UV-resistant bearings
- Abrasion-resistant
- Lightweight
- Low coefficient of friction
- Very good bushing performance in dry working conditions
- Good bushing performance in lubricated or marginally lubricated applications
- Corrosion-resistant in humid/ saline environments
- Very good price performance ratio
- Very good weight performance ratio
- Within injection molding tool feasibility unlimited dimensions and design features
- Compliant to ELV, WEEE and RoHS specifications




AVAILABILITY

EP®15 Bearing forms made-to-order: Cylindrical bushings, flanged bushings, thrust washers, sliding plates, half-bushings, customized bearing designs

APPLICATIONS

Solar Power Equipment, Outdoor Applications, Recreational Applications





OPERATING PERFORMANCE		
Dry	Very good	
Oil lubricated	Good	
Grease lubricated	Good	
Water lubricated	Fair	
Process fluid lubricated	Good after resistance testing	

BEARING PROPERTIES	STANDARD	UNITS	VALUE
CHARACTERISTICS			
Charpy unnotched impact strength	ISO 179/1eU	kJ/m²	45
Charpy notched impact strength	ISO 179/1eA	kJ/m²	4.5
Coefficient of linear thermal expansion	ISO 11359-2:1999-10	x10 ⁻⁶	120
Minimum temperature		°C/°F	- 40 / - 40
Maximum temperature		°C / °F	125 / 260
Maximum extended temperature limit		°C/°F	125 / 260
Density	DIN EN ISO 1183-1 :2013-04 DIN EN ISO 1183-2 :2004-10	g/cm ³	1.50
Tensile strength	DIN EN ISO 527-1 :2012-06 DIN EN ISO 527-2 :2012-06 DIN EN ISO 527-3 :2003-07	N/mm² / psi	50 / 7252
Elastic modulus in tension	DIN EN ISO 178:2013-09 DIN EN ISO 527-1:2012-06 DIN EN ISO 604:2003-12	N/mm² / psi	2750 / 398854
Maximum static load		N/mm² / psi	65 / 9500
Coefficient of friction, f			0.09 - 0.15
Color			Blue

EP®22 Bearing Material





SELF-LUBRICATING ENGINEERED PLASTIC BEARINGS

CHARACTERISTICS

- Good bearing performance in dry working conditions
- Very good bearing performance in lubricated or marginally lubricated applications
- Corrosion-resistant in humid/saline environments
- Very good price performance ratio
- Very good weight performance ratio
- Within injection moulding tool feasibility unlimited dimensions and design features
- Compliant to ELV, WEEE and RoHS specifications

AVAILABILITY

Bearing forms available in standard dimensions:

Plain cylindrical bushes
 Plain flanged bushes

Bearing forms made-to-order: Standard forms in special dimensions, thrust washers, half-bearings, sliding plates, customized bearing designs

APPLICATIONS

General: Generally applicable within the limits of the material properties

Industrial: Domestic appliances, chemical equipment, office equipment, sports equipment and many more



OPERATING PERFORMANCE			
Dry	Very good		
Oil lubricated	Good		
Grease lubricated	Good		
Water lubricated	Very good		
Process fluid lubricated	Good after resistance testing		

BEARING PROPERTIES		UNITS	VALUE
GENERAL			
Maximum load, p	Static	N/mm²	50
Operating temperature	Min Max	°C	-50 170
Coefficient of linear thermal expansion		10 ⁻⁶ /K	90
DRY			
Maximum sliding speed, U		m/s	1.0
Maximum pU factor	for $A_H/A_C = 5$ for $A_H/A_C = 10$ for $A_H/A_C = 20$	N/mm² x m/s N/mm² x m/s N/mm² x m/s	0.05 0.10 0.20
Coefficient of friction, f			0.22 - 0.37
RECOMMENDATIONS			
Shaft surface roughness, Ra		μm	0.1 - 0.5
Shaft surface hardness		HV	> 200

EP®30 Bearing Material











SELF-LUBRICATING ENGINEERED PLASTIC BEARINGS

CHARACTERISTICS

- Good bearing performance in dry working conditions
- Very good bearing performance in lubricated or marginally lubricated applications
- Corrosion-resistant in humid/saline environments
- Very good price performance ratio
- Very good weight performance ratio
- Very good in elasto hydrodynamic applications
- Within injection moulding tool feasibility unlimited dimensions and design features
- Compliant to ELV, WEEE and RoHS specifications

AVAILABILITY

Bearing forms available in standard dimensions:

Plain cylindrical bushes
 Plain flanged bushes

Bearing forms made-to-order: Standard forms in special dimensions, thrust washers, half-bearings, sliding plates, customized bearing designs

APPLICATIONS

General: Generally applicable within the limits of the material properties

Industrial: Domestic appliances, chemical equipment, office equipment, sports equipment and many more



OPERATING PERFORMANCE			
Dry	Very good		
Oil lubricated	Good		
Grease lubricated	Good		
Water lubricated	Very good		
Process fluid lubricated	Good after resistance testing		

BEARING PROPERTIES		UNITS	VALUE
GENERAL			
Maximum load, p	Static	N/mm²	65
Operating temperature	Min Max	°C	-50 200
Coefficient of linear thermal expansion	nsion	10 ⁻⁶ /K	40
DRY			
Maximum sliding speed, U		m/s	1.0
Maximum pU factor	for $A_H/A_C = 5$ for $A_H/A_C = 10$ for $A_H/A_C = 20$	N/mm² x m/s N/mm² x m/s N/mm² x m/s	0.05 0.10 0.20
Coefficient of friction, f			0.08 - 0.16
RECOMMENDATIONS			
Shaft surface roughness, Ra		μm	0.1 - 0.5
Shaft surface hardness		HV	> 200

EP®43 Bearing Material









SELF-LUBRICATING ENGINEERED PLASTIC BEARINGS

CHARACTERISTICS

- Good bearing performance in dry working conditions
- Good bearing performance in lubricated or marginally lubricated applications
- Corrosion-resistant in humid/saline environments
- Very good price performance ratio for high temperature applications
- Very good weight performance ratio
- Within injection moulding tool feasibility unlimited dimensions and design features
- Compliant to ELV, WEEE and RoHS specifications

AVAILABILITY

Bearing forms available in standard dimensions:


Plain cylindrical bushes
 Plain flanged bushes

Bearing forms made-to-order: Standard forms in special dimensions, thrust washers, half-bearings, sliding plates, customized bearing designs

APPLICATIONS

General: Generally applicable within the limits of the material properties

Industrial: Domestic appliances, materials handling equipment, apparatus engineering, slot machines and cash boxes and many more



OPERATING PERFORMANCE			
Very good			
Good			
Good			
Very good			
Good after resistance testing			

BEARING PROPERTIES		UNITS	VALUE
GENERAL			
Maximum load, p	Static	N/mm²	83
Operating temperature	Min Max	°C	-40 240
Coefficient of linear thermal expansion		10 ⁻⁶ /K	45
DRY			
Maximum sliding speed, U		m/s	1.0
Maximum pU factor	for $A_H/A_C = 5$ for $A_H/A_C = 10$ for $A_H/A_C = 20$	$N/mm^2 \times m/s$ $N/mm^2 \times m/s$ $N/mm^2 \times m/s$	0.22 0.90 3.59
Coefficient of friction, f			0.11 - 0.2
RECOMMENDATIONS			
Shaft surface roughness, Ra		μm	0.2 - 0.8
Shaft surface hardness		HV	> 200

EP®44 Bearing Material





SELF-LUBRICATING ENGINEERED PLASTIC BEARINGS

CHARACTERISTICS

- Good bearing performance in dry working conditions
- Good bearing performance in lubricated or marginally lubricated applications
- Corrosion-resistant in humid/saline environments
- Very good price performance ratio for high temperature applications
- Very good weight performance ratio
- Within injection moulding tool feasibility unlimited dimensions and design features
- Compliant to ELV, WEEE and RoHS specifications


AVAILABILITY

Bearing forms made-to-order: Cylindrical bushings, flanged bearings, thrust washers, sliding plates, half-bearings, customized bearing designs

APPLICATIONS

General: Generally applicable within the limits of the material

Industrial: Domestic appliances, valve technology, electronics assembly, apparatus engineering and many more



OPERATING PERFORMANCE			
Dry	Good		
Oil lubricated	Very Good		
Grease lubricated	Very Good		
Water lubricated	Very Good		
Process fluid lubricated	Good after resistance testing		

BEARING PROPERTIES		UNITS	VALUE
GENERAL			
Maximum load, p	Static	N/mm ²	95
Operating temperature	Min Max	°C	-40 240
Coefficient of linear thermal expansion		10 ⁻⁶ /K	27
DRY			
Maximum sliding speed, U		m/s	1.0
Maximum pU factor	for $A_H/A_C = 5$ for $A_H/A_C = 10$ for $A_H/A_C = 20$	$N/mm^2 x m/s$ $N/mm^2 x m/s$ $N/mm^2 x m/s$	0.11 0.42 1.69
Coefficient of friction, f			0.16 - 0.26
RECOMMENDATIONS			
Shaft surface roughness, Ra		μm	0.2 - 0.8
Shaft surface hardness		HV	> 450

EP®63 Bearing Material





SELF-LUBRICATING ENGINEERED PLASTIC BEARINGS

CHARACTERISTICS

- Good bearing performance in dry working conditions
- Good bearing performance in lubricated or marginally lubricated applications
- Corrosion-resistant in humid/saline environments
- Suitable for very high temperature applications
- Very good weight performance ratio
- Within injection moulding tool feasibility unlimited dimensions and design features
- Compliant to ELV, WEEE and RoHS specifications

AVAILABILITY

Bearing forms available in standard dimensions:


Plain cylindrical bushes
 Plain flanged bushes

Bearing forms made-to-order: Standard forms in special dimensions, thrust washers, half-bearings, sliding plates, customized bearing designs

APPLICATIONS

General: Generally applicable within the limits of the material properties

Industrial: Domestic appliances, valve technology, electronics assembly, agricultural machinery and many more



OPERATING PERFORMANCE		
Good		
Good		
Good		
Fair		
Good after resistance testing		

FOR SUPERIOR PEFORMANCE	
Water lubricated	EP64

BEARING PROPERTIES		UNITS	VALUE
GENERAL			
Maximum load, p	Static	N/mm²	90
Operating temperature	Min Max	°C	-100 290
Coefficient of linear thermal expansion		10 ⁻⁶ /K	50
DRY			
Maximum sliding speed, U		m/s	1.0
Maximum pU factor	for $A_H/A_C = 5$ for $A_H/A_C = 10$ for $A_H/A_C = 20$	$N/mm^2 \times m/s$ $N/mm^2 \times m/s$ $N/mm^2 \times m/s$	0.16 0.66 2.63
Coefficient of friction, f			0.12 - 0.21
RECOMMENDATIONS			
Shaft surface roughness, Ra		μm	0.1 - 0.5
Shaft surface hardness		HV	> 200

EP®64 Bearing Material





SELF-LUBRICATING ENGINEERED PLASTIC BEARINGS

CHARACTERISTICS

- Good bearing performance in lubricated or marginally lubricated applications
- Excellent flow erosion and cavitation resistance
- Corrosion-resistant in humid/saline environments
- Suitable for very high temperature applications
- Very good weight performance ratio
- Within injection moulding tool feasibility unlimited dimensions and design features
- Compliant to ELV, WEEE and RoHS specifications


AVAILABILITY

Bearing forms made-to-order: Cylindrical bushes, flanged bearings, thrust washers, sliding plates, half-bearings, customized bearing designs

APPLICATIONS

General: Generally applicable within the limits of the material properties

Industrial: Domestic appliances, transportation equipment, apparatus engineering, conveyor equipment and many more



OPERATING PERFORMANCE		
Dry	Good	
Oil lubricated	Very good	
Grease lubricated	Very good	
Water lubricated	Good	
Process fluid lubricated	Good after resistance testing	

BEARING PROPERTIES		UNITS	VALUE
GENERAL			
Maximum load, p	Static	N/mm²	125
Operating temperature	Min Max	°C °C	-100 290
Coefficient of linear thermal expansion		10 ⁻⁶ /K	14
DRY			
Maximum sliding speed, U		m/s	1.0
Maximum pU factor	for $A_H/A_C = 5$ for $A_H/A_C = 10$ for $A_H/A_C = 20$	N/mm² x m/s N/mm² x m/s N/mm² x m/s	0.09 0.35 1.40
Coefficient of friction, f			0.3 - 0.5
RECOMMENDATIONS			
Shaft surface roughness, Ra		μm	0.1 - 0.5
Shaft surface hardness		HV	> 450

KA Glacetal Bearing Material



ENGINEERED PLASTIC THRUST WASHERS

CHARACTERISTICS

- Good bearing performance in light duty working conditions
- Good performance in lubricated or marginally lubricated applications
- Corrosion-resistant in humid/saline environments
- Very good price performance ratio
- Very good weight performance ratio



AVAILABILITY


Bearing forms available in standard dimensions:

- Plain thrust washers

Non standard parts made-to-order

APPLICATIONS

Industrial: Thrust washers are used as axial bearings in conjunction with all cylindrical bushes according to ISO 3547 to prevent metal-to-metal contact and fretting damage



OPERATING PERFORMANCE			
Dry	Fair		
Oil lubricated	Good		
Grease lubricated	Good		
Water lubricated	Fair		
Process fluid lubricated	Fair		

FOR SUPERIOR PEFORMANCE		
Dry	EP22	
Water lubricated	EP22	
Process fluid lubricated	EP22	

BEARING PROPERTIES		UNITS	VALUE
GENERAL			
Maximum load, p	Static Dynamic	N/mm² N/mm²	20 10
Operating temperature	Min Max	°C °C	-40 80
GREASED			
Maximum sliding speed, U		m/s	1.5
Maximum pU factor		N/mm ² x m/s	0.35
Coefficient of friction, f			0.08 - 0.12
RECOMMENDATIONS			
Shaft surface roughness, Ra		μm	≤ 0.4
Shaft surface hardness	Normal For longer service life	HB HB	> 200 > 350

Multilube Bearing Material



THERMOPLASTIC PLAIN BEARINGS

CHARACTERISTICS

- Good bearing performance in dry working conditions
- Good performance in lubricated or marginally lubricated applications
- Corrosion-resistant in humid/saline environments
- Good price performance ratio
- Very good weight performance ratio
- Within injection moulding tool feasibility unlimited dimensions and design features






AVAILABILITY

Bearing forms made-to-order: Cylindrical bushes, flanged bearings, thrust washers, sliding plates, half-bearings, customized bearing designs

APPLICATIONS

Industrial: Linkages, seat suspensions

MICROSECTION



POM + Solid Lubricant + Fillers

OPERATING PERFORMANCE	
Dry	Good
Oil lubricated	Good
Grease lubricated	Good
Water lubricated	Fair
Process fluid lubricated	Fair

FOR SUPERIOR PEFORMANCE	
Water lubricated	EP22
Process fluid lubricated	EP22

BEARING PROPERTIES		UNITS	VALUE
GENERAL			
Maximum load, p	Static Dynamic	N/mm² N/mm²	60 30
Operating temperature	Min Max Momentary	°C °C	-40 80 120
Coefficient of linear thermal	l expansion	10 ⁻⁶ /K	101
DRY			
Maximum sliding speed, U		m/s	1.5
Maximum pU factor		N/mm ² x m/s	0.6
Coefficient of friction, f			0.1 - 0.2
RECOMMENDATIONS			
Shaft surface roughness, Ra		μm	0.2 - 0.8
Shaft surface hardness	Normal For longer service life	HB HB	> 200 > 350

GAR-MAX® Bearing Material



SELF-LUBRICATING FIBERGLASS REINFORCED PLAIN BEARINGS

CHARACTERISTICS

- High load capacity
- Excellent shock and misalignment resistance
- Excellent contamination resistance
- Very good friction and wear properties
- Good chemical resistance
- Very good dry wear performance
- GAR-MAX® bearing sizes available according to DIN ISO 4379 for the replacement of traditional greased bronze bearings





AVAILABILITY


Bearing forms available in standard dimensions:

- Plain cylindrical bushes

Non-standard parts made-to-order: Cylindrical bushes with non-standard lengths and wall thickness, customized bushing designs

APPLICATIONS

Industrial: Steering linkages, hydraulic cylinder pivots, king pin bearings, boom lifts, scissor lifts, cranes, hoists, lift gates, backhoes, trenchers, skid steer loaders, front end loaders, etc.



OPERATING PERFORMANCE		
Dry	Very good	
Oil lubricated	Fair	
Grease lubricated	Fair	
Water lubricated	Fair	
Process fluid lubricated	Poor	

FOR SUPERIOR PEFORMANCE			
Oil lubricated	GAR-FIL		
Grease lubricated DX / DX10			
Water lubricated HPF / HPM			
Process fluid lubricated GAR-FIL			

BEARING PROPERTIES		UNITS	VALUE
GENERAL			
Maximum load, p	Static Dynamic	N/mm² N/mm²	210 140
Operating temperature	Min Max	°C °C	-195 160
DRY			
Maximum sliding speed, U		m/s	0.13
Maximum pU factor		N/mm ² x m/s	1.05
Coefficient of friction, f			0.05 - 0.3*
RECOMMENDATIONS			
Shaft surface roughness, Ra		μm	0.15 - 0.4
Shaft surface hardness	Normal For longer service life	HB HB	> 350 > 480

^{*} Depending on operating conditions

GAR-FIL Bearing Material



FIBER REINFORCED COMPOSITE BEARINGS WITH PTFE TAPE LINER

CHARACTERISTICS

- Proprietary filled PTFE tape liner
- High load capacity
- Good chemical resistance
- Machinable bearing surface
- High rotational speed capacity
- Very good friction and wear properties
- Excellent contamination resistance



AVAILABILITY


Bearing forms available in standard dimensions:

- Plain cylindrical bushes

Non-standard parts made-to-order: Cylindrical bushes with non-standard lengths and wall thickness, flanged bearings, hexagonal and square bores, liner on outer diameter, customized bearing designs

APPLICATIONS

Industrial: Valves, scissor lifts, pulleys, toggle linkages, etc.



OPERATING PERFORMANCE		
Dry	Very good	
Oil lubricated	Very good	
Grease lubricated	Fair	
Water lubricated	Fair	
Process fluid lubricated	Very good	

FOR SUPERIOR PEFORMANCE		
Grease lubricated	DX / DX10	
Water lubricated	HPF / HPM	

BEARING PROPERTIES		UNITS	VALUE
GENERAL			
Maximum load, p	Static Dynamic	N/mm² N/mm²	140 140
Operating temperature	Min Max	°C °C	-195 205
DRY			
Maximum sliding speed, U		m/s	2.5
Maximum pU factor		N/mm ² x m/s	1.23
Coefficient of friction, f			0.02 - 0.12*
RECOMMENDATIONS			
Shaft surface roughness, Ra		μm	≤ 0.4
Shaft surface hardness	Normal	НВ	> 200

^{*} Depending on operating conditions

HSG Bearing Material



HIGH-LOAD FIBER REINFORCED COMPOSITE PTFE BEARINGS

CHARACTERISTICS

- Self-lubricating plain bearing material
- High load capacity (twice as much as standard GAR-MAX® bearings)
- Excellent shock and misalignment resistance
- Excellent contamination resistance
- Very good friction and wear properties
- Good chemical resistance



AVAILABILITY

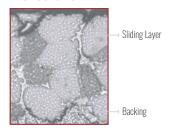
Bearing forms available in standard dimensions:

- Plain cylindrical bushes

Non-standard parts made-to-order: Cylindrical bushes with non-standard lengths and wall thickness, flanged bearings, hexagonal and square bores, liner on outer diameter, customized bearing designs

APPLICATIONS

Industrial: Steering linkages, hydraulic cylinder pivots, king pin bearings, boom lifts, scissor lifts, cranes, hoists, lift gates, backhoes, trenchers, skid steer loaders, front end loaders, etc.



OPERATING PERFORMANCE	
Dry	Very good
Oil lubricated	Fair
Grease lubricated	Fair
Water lubricated	Fair
Process fluid lubricated	Fair

FOR SUPERIOR PEFORMANCE			
Oil lubricated	GAR-FIL		
Grease lubricated DX / DX10			
Water lubricated HPF / HPM			
Process fluid lubricated GAR-FIL			

BEARING PROPERTIES		UNITS	VALUE
GENERAL			
Maximum load, p	Static Dynamic	N/mm² N/mm²	415 140
Operating temperature	Min Max	°C °C	-195 160
DRY			
Maximum sliding speed, U		m/s	0.13
Maximum pU factor		N/mm ² x m/s	1.05
Coefficient of friction, f			0.05 - 0.3*
RECOMMENDATIONS			
Shaft surface roughness, Ra		μm	0.15 - 0.4
Shaft surface hardness	Normal For longer service life	HB HB	> 350 > 480

^{*} Depending on operating conditions

MLG Bearing Material



SELF-LUBRICATING FIBER REINFORCED COMPOSITE BEARINGS

CHARACTERISTICS

- Value engineered filament-wound bearing for lighter duty applications
- High load capacity
- Good misaligment resistance
- Excellent shock resistance
- Good friction and wear properties
- Good chemical resistance



AVAILABILITY

Bearing forms made-to-order: Cylindrical bushes with non-standard lengths and wall thickness, flanged bearings, hexagonal and square bores, liner on outer diameter, customized bearing designs

APPLICATIONS

Industrial: Construction and earth moving equipment, conveyors, cranes, hoists, hydraulic cylinder pivots, etc.



OPERATING PERFORMANCE		
Dry	Very good	
Oil lubricated	Good	
Grease lubricated	Poor	
Water lubricated	Fair	
Process fluid lubricated	Fair	

FOR SUPERIOR PEFORMANCE			
Grease lubricated DX / DX10			
Water lubricated HPF / HPM			
Process fluid lubricated GAR-FIL			

BEARING PROPERTIES		UNITS	VALUE
GENERAL			
Maximum load, p	Static Dynamic	N/mm² N/mm²	210 140
Operating temperature	Min Max	°C °C	-195 160
DRY			
Maximum sliding speed, U		m/s	0.13
Maximum pU factor		N/mm ² x m/s	1.05
Coefficient of friction, f			0.05 - 0.3*
RECOMMENDATIONS			
Shaft surface roughness, Ra		μm	0.15 - 0.4
Shaft surface hardness		НВ	> 350

^{*} Depending on operating conditions

HPM Bearing Material



FIBER REINFORCED COMPOSITE HYDRO BEARINGS

CHARACTERISTICS

- Designed for hydropower applications
- High load capacity
- Excellent shock and edge loading capacity
- Low-friction, superior wear rate and bearing life
- Excellent corrosion-resistance
- Dimensionally stable very low water absorption, low swelling
- Environmentally friendly



AVAILABILITY


Bearing forms available in standard dimensions:

- Plain cylindrical bushes

Non-standard parts made-to-order: Cylindrical bushes with non-standard dimensions, customized bearing designs

APPLICATIONS

Industrial: Servo-motor bearings, operating ring sliding segments, linkage bearings, wicket gate bearings, guide vane bearings, intake gate sliding segments, intake gate roller bearings, spillway gate bearings, trash rate bearings, fish screen bearings, trunnion bearings, blade bearings, injector bearings, deflector bearings, ball and butterfly trunnion bearings, etc.



OPERATING PERFORMANCE		
Dry	Very good	
Oil lubricated	Fair	
Grease lubricated	Poor	
Water lubricated	Very good	
Process fluid lubricated	Poor	

FOR SUPERIOR PEFORMANCE		
Oil lubricated	GAR-FIL / HPF	
Grease lubricated	DX / DX10	
Process fluid lubricated	GAR-FIL / HPF	

BEARING PROPERTIES		UNITS	VALUE
GENERAL			
Maximum load, p	Static Dynamic	N/mm² N/mm²	210 140
Operating temperature	Min Max	°C	-195 160
DRY			
Maximum sliding speed, U		m/s	0.13
Maximum pU factor		N/mm ² x m/s	1.23
Coefficient of friction, f			0.03 - 0.12*
RECOMMENDATIONS			
Shaft surface roughness, Ra		μm	0.2 - 0.8
Shaft surface hardness	Normal For longer service life	HB HB	> 180 > 480

^{*} Depending on operating conditions

HPMB® Bearing Material







HIGH PRECISION FIBER REINFORCED COMPOSITE BEARINGS

CHARACTERISTICS

- Machinable inner and outer diameters for superior application precision, circularity and cylindricity tolerances
- Pre-machined high precision HPMB bearings available for immediate installation
- High precision through easy single point machining of the bearing liner, on-site prior to installation
- Superior precision achieved with post-installation (inner diameter tolerance IT7 attainable) single point machining of the bearing liner
- High load capacity
- Excellent shock and edge loading capacity
- Low-friction with negligible stick-slip
- Low wear rate for extended bearing life

AVAILABILITY

Bearing forms made-to-order: Finished cylindrical bushings, pre-machined cylindrical bushings, flanged cylindrical bushings (subject to design review)

APPLICATIONS

Industrial: Railroad stabilization system, railroad brake linkages, injection molding machines – guide bushings, hydraulic cylinder pivots, water turbines – wicket gates, servomotors, links, water gates, valves

- Excellent corrosion-resistance
- Dimensionally stable very low water absorption, low swelling
- Environmentally friendly grease-free operation



OPERATING PERFORMANCE			
Dry	Very good		
Oil lubricated	Fair		
Grease lubricated	Not recommended		
Water lubricated	Very good		
Process fluid lubricated	To be tested by final user		

FOR SUPERIOR PEFORMANCE		
Oil lubricated	GAR-FIL / HPF	
Grease lubricated DX / DX10		
Process fluid GAR-FIL / lubricated HPF		

BEARING PROPERTIES		UNITS	VALUE
GENERAL			
Maximum load, p	Static Dynamic	N/mm² N/mm²	210 140
Operating temperature	Min Max	°C °C	-196 163
Coefficient of linear thermal	expansion	10 ⁻⁶ /K	12.6
DRY			
Maximum sliding speed, U		m/s	0.13
Maximum pU factor		N/mm ² x m/s	1.23
Coefficient of friction, f			0.03 - 0.12*
RECOMMENDATIONS			
Shaft surface roughness, Ra		μm	0.2 - 0.8
Shaft surface hardness	Normal For longer service life	HB HB	> 180 > 480

^{*} Depending on operating conditions

HPF Bearing Material



FIBER REINFORCED COMPOSITE BEARINGS WITH PTFE TAPE LINER

CHARACTERISTICS

- Proprietary filled PTFE tape machinable liner
- Designed for hydropower applications
- Machinable bearing surface
- High load capacity
- Excellent shock and edge loading capacity
- Low-friction, superior wear rate and bearing life
- Excellent corrosion-resistance
- Dimensionally stable very low water absorption, low swelling
- Environmentally friendly





AVAILABILITY


Bearing forms available in standard dimensions:

Plain cylindrical bushesSliding plates

Non-standard parts made-to-order: Cylindrical bushes with non-standard dimensions, customized bearing designs

APPLICATIONS

Industrial: Servo-motor bearings, operating ring sliding segments, linkage bearings, wicket gate bearings, guide vane bearings, intake gate sliding segments, intake gate roller bearings, spillway gate bearings, trash rate bearings, fish screen bearings, trunnion bearings, blade bearings, injector bearings, deflector bearings, ball and butterfly trunnion bearings, etc.



OPERATING PERFORMANCE		
Dry	Very good	
Oil lubricated	Very good	
Grease lubricated	Poor	
Water lubricated	Very good	
Process fluid lubricated	Good	

FOR SUPERIOR PEFORMA	NCE
Grease lubricated	DX / DX10

BEARING PROPERTIES		UNITS	VALUE
GENERAL			
Maximum load, p	Static Dynamic	N/mm² N/mm²	140 140
Operating temperature	Min Max	°C °C	-195 140
DRY			
Maximum sliding speed, U		m/s	2.5
Maximum pU factor		N/mm ² x m/s	1.23
Coefficient of friction, f			0.02 - 0.1*
GREASE LUBRICATED			
Coefficient of friction, f			0.02 - 0.08*
RECOMMENDATIONS			
Shaft surface roughness, Ra		μm	0.2 - 0.8
Shaft surface hardness	Normal For longer service life	HB HB	> 180 > 480

^{*} Depending on operating conditions

GGB-MEGALIFE® XT



FIBER REINFORCED COMPOSITE PTFE THRUST WASHERS

CHARACTERISTICS

- Proprietary filled PTFE tape liner on both surfaces
- Excellent shock resistance
- High load capacity
- Excellent misalignment resistance
- Excellent contamination resistance
- Good surface speed capability
- Very good friction and wear properties
- Good chemical resistance



AVAILABILITY

Bearing forms available in standard dimensions:

- Plain thrust washers

Bearing forms made-to-order: Thrust washers with non-standard dimensions

APPLICATIONS

Industrial: Pulley spacers, gear spacers, aerial lifts, fork lift masts, king pins, steering links, lift gates, cranes, backhoes, valve actuator linkages, etc.



OPERATING PERFORMANCE		
Dry	Very good	
Oil lubricated	Fair	
Grease lubricated	Poor	
Water lubricated	Very good	
Process fluid lubricated	Fair	

FOR SUPERIOR PEFORMANCE	
Oil lubricated	HPF
Grease lubricated	DX
Process fluid lubricated HPF	

BEARING PROPERTIES		UNITS	VALUE
GENERAL			
Maximum load, p	Static Dynamic	N/mm² N/mm²	140 140
Operating temperature	Min Max	°C °C	-195 175
DRY			
Maximum sliding speed, U		m/s	0.5
Maximum pU factor		N/mm ² x m/s	1.23
Coefficient of friction, f			0.02 - 0.12*
RECOMMENDATIONS			
Shaft surface roughness, Ra		μm	≤ 0.4
Shaft surface hardness	Normal	НВ	> 200

^{*} Depending on operating conditions

Multifil Bearing Material



PROPRIETARY FILLED PTFE SLIDING BEARING TAPE

CHARACTERISTICS

- Superior sliding bearing material which can be easily bonded to any clean, rigid substrate
- Reduces vibration



AVAILABILITY

Bearing forms available in standard dimensions:

- Bearing tape

Tape with 0.015" to 0.125" (0.38 to 3.2 mm) thickness and 12" (305 mm) width or 24" (610 mm) width

APPLICATIONS

Industrial: Machine tool ways, gibs and other sliding applications



OPERATING PERFORMANCE		
Dry	Very good	
Oil lubricated	Very good	
Grease lubricated	Very good	
Water lubricated	Good	
Process fluid lubricated	Good	

BEARING PROPERTIES		UNITS	VALUE
GENERAL			
Maximum load, p	Static Dynamic	N/mm² N/mm²	70 35
Operating temperature	Min Max	°C °C	-200 280
DRY			
Maximum sliding speed, U		m/s	2.5
Maximum pU factor		N/mm ² x m/s	0.32
Coefficient of friction, f			0.07
GREASE / OIL LUBRICATED			
Maximum pU factor		N/mm ² x m/s	1.25
Coefficient of friction, f			0.05
RECOMMENDATIONS			
Shaft surface roughness, Ra		μm	0.2 - 0.4
Shaft surface hardness		НВ	> 200

SBC with GAR-MAX® Bearing Material





SEALED FIBER REINFORCED COMPOSITE BEARINGS

CHARACTERISTICS


- Self-lubricating bearings
- High static load capacity
- Excellent resistance to shock loading and misalignment
- Very good friction and wear properties
- Good chemical resistance
- Sealed to exclude contaminates to offer extended service life
- Environmentally friendly and eliminates need for automated grease system and grease

AVAILABILITY

Bearing forms made-to-order: GGB SBC with GAR-MAX® sealed assemblies with or without steel outer shell, customized bearing designs

APPLICATIONS

Industrial: Steering linkages, hydraulic cylinder pivots, king pin bearings, boom lifts, scissor lifts, cranes, hoists, lift gates, backhoes, trenchers, skid steer loaders, front end loaders, etc.



OPERATING PERFORMANCE		
Dry	Very good	
Oil lubricated	Fair	
Grease lubricated	Fair	
Water lubricated	Fair	
Process fluid lubricated	Fair	

BEARING PROPERTIES		UNITS	VALUE
GENERAL			
Maximum load, p	Static Dynamic	N/mm² N/mm²	210 140
Operating temperature	Min Max	°C °C	93 104
DRY			
Maximum sliding speed, U		m/s	0.13
Maximum pU factor		N/mm ² x m/s	1.05
RECOMMENDATIONS			
Shaft surface roughness, Ra		μm	0.15 - 0.4
Shaft surface hardness	Normal For longer service life	HB HB	> 350 > 480

SBC with HSG Bearing Material



SEALED FIBER REINFORCED COMPOSITE BEARINGS

CHARACTERISTICS

- Self-lubricating bearings
- High static load capacity
- Excellent resistance to shock loading and misalignment
- Very good friction and wear properties
- Good chemical resistance
- Sealed to exclude contaminates to offer extended service life
- Environmentally friendly and eliminates need for automated grease system and grease

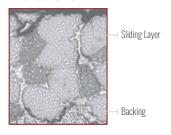


AVAILABILITY

Bearing forms made-to-order: GGB SBC with HSG sealed assemblies with or without steel outer shell, customized bearing designs

APPLICATIONS

Industrial: Steering linkages, hydraulic cylinder pivots, king pin bearings, boom lifts, scissor lifts, cranes, hoists, lift gates,backhoes, trenchers, skid steer loaders, front end loaders, etc.



OPERATING PERFORMANCE	
Dry	Very good
Oil lubricated	Fair
Grease lubricated	Fair
Water lubricated	Fair
Process fluid lubricated	Fair

BEARING PROPERTIES		UNITS	VALUE
GENERAL			
Maximum load, p	Static Dynamic	N/mm² N/mm²	415 140
Operating temperature	Min Max	°C	93 104
DRY			
Maximum sliding speed, U		m/s	0.13
Maximum pU factor		$N/mm^2 x m/s$	1.05
RECOMMENDATIONS			
Shaft surface roughness, Ra		μm	0.15 - 0.4
Shaft surface hardness	Normal For longer service life	HB HB	> 350 > 480

GGB-CSM® Bearing Material



THICK WALLED MONOMENTAL BEARINGS

CHARACTERISTICS

- Self-lubricating metal bearings produced by metallurgic powder
- Maintenance-free bearings with homogeneously distributed solid lubricant (graphite, MoS₂) in the metallic matrix
- High load capacity and temperature ranges up to 600°C possible depending on the alloy
- Corrosion-resistant alloys are available
- Lead-free alloys are available







AVAILABILITY

Bearing forms made-to-order: Cylindrical bushes, flanged bushes, thrust washers, sliding plates, half-bearings, axial and radial segment rings, self-aligning spherical bearings, special shapes, customized bearing designs

APPLICATIONS

Industrial: General mechanical engineering, applications with elevated temperatures and corrosion risk, exhaust or smoke flaps, valves, turbines, iron foundry, steel and aluminum industry, furnaces, blower, steel works and civil engineering, turbines (water, steam and gas), pumps and compressors, sewage purification plants, thermal treatment furnaces, hot rolling mills, food and beverage industry, packaging equipment, agriculture and construction machines, handling equipment, tire molds, etc.

MICROSECTION



OPERATING PERFOR	MANCE
Dry	Good
Oil lubricated	Good
Grease lubricated	Good
Water lubricated	Depending on alloy
Process fluid lubricated	Depending on fluid or alloy

BEARING PROPERTIES		UNITS	VALUE
GENERAL			
Maximum load, p	Static Dynamic	N/mm² N/mm²	100 - 260 55 - 130
Operating temperature	Min Max	°C	-200 600
Coefficient of linear thermal expansion		10 ⁻⁶ /K	13 - 18
DRY			
Maximum sliding speed, U		m/s	0.2 - 0.5
Maximum pU factor		N/mm ² x m/s	0.8 - 1.5
Coefficient of friction, f			0.11 - 0.5
WATER LUBRICATED			
Coefficient of friction, f			0.08 - 0.18
RECOMMENDATIONS			
Shaft surface roughness, Ra		μm	0.2 - 0.8
Shaft surface hardness		HB HRC	> 180 > 45

Bearing properties and recommendations dapending on GGB-CSM material grade

GGB-CBM® Bearing Material



THIN WALLED BIMETAL BEARINGS MADE BY METALLURGIC POWDER

CHARACTERISTICS

- Self-lubricating and maintenance-free with homogeneously distributed solid lubricant (graphite) in the sliding layer
- High load capacity and suited to temperatures from -150°C up to 280°C.
- Different metallic backings are available: stainless steel, carbon steel or bronze
- Lead-free alloys are available



AVAILABILITY

Bearing forms made-to-order: Cylindrical bushes, flanged bushes, thrust washers, axial washers, sliding plates, half shells, axial and radial segment rings, spherical bushings, customized bearing designs

APPLICATIONS

Industrial: General mechanical engineering, applications at high loads, iron foundry, steel and aluminum industry, furnaces, blower, steel works, food and beverage industry, packaging equipment, agriculture and construction machines, handling equipment, tire molds, etc.

MICROSECTION



OPERATING PERFORMANCE		
Dry	Good	
Oil lubricated	Good	
Grease lubricated	Good	
Water lubricated	Good	
Process fluid lubricated	Depending on fluid	

BEARING PROPERTIES		UNITS	VALUE
GENERAL			
Maximum load, p	Static Dynamic	N/mm² N/mm²	260 - 280 80 - 150
Operating temperature	Min Max	°C °C	-150 280
Coefficient of linear thermal expansion		10 ⁻⁶ /K	12 - 16
DRY			
Maximum sliding speed, U		m/s	0.3 - 0.5
Maximum pU factor		N/mm ² x m/s	0.5 - 1.0
Coefficient of friction, f			0.10 - 0.2
WATER LUBRICATED			
Coefficient of friction, f			0.10 - 0.15
RECOMMENDATIONS			
Shaft surface roughness, Ra		μm	0.2 - 0.8
Shaft surface hardness		НВ	> 180 - > 250

Bearing properties and recommendations dapending on GGB-CBM material grade

GGB-BP25 Bearing Material



METAFRAM OIL IMPREGNATED SINTERED BRONZE BEARINGS

CHARACTERISTICS

- Similar to SINT A 50, impregnation group 1
- Maintenance-free bearing for general engineering applications
- Optimum performance under relatively light loads and high speeds
- Produced by powder metallurgy process and therefore suitable for complex shapes





AVAILABILITY

Bearing forms available in standard dimensions:

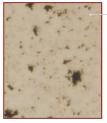
Plain cylindrical bushesPlain flanged bushes

Non-standard parts made-to-order: Cylindrical bushes and flanged bushes with non-standard dimensions, spherical bearings, tubes and rod blanks, customized bearing designs

APPLICATIONS

Industrial: FHP motor bearings, domestic appliances and hand tools

MICROSECTION



BP25 with composition
Sn 8 - 10.5 %
Other < 2 %
Cu Rest
Impregnation group 1
(up to 80°C)

OPERATING PERFORMANCE		
Good (PTFE / MoS ₂)		
Good		
d Fair		
Not recommended		
Not recommended		

BEARING PROPERTIES		UNITS	VALUE
GENERAL			
Maximum load, p	Static Dynamic	N/mm² N/mm²	20 10
Operating temperature	Min Max	°C	-180 / 0* 90 / 300*
Minimum density		g/cm ³	6.2
Minimum apparent porosity		%	23
OIL IMPREGNATED			
Maximum sliding speed, U		m/s	0.1 - 6.0*
Maximum pU factor		N/mm ² x m/s	0.1 - 1.8*
Coefficient of friction, f			0.05 - 0.25*
RECOMMENDATIONS			
Shaft surface roughness, Ra		μm	≤ 0.3 - ≤ 0.6*
Shaft surface hardness		НВ	> 240 - > 355*

GGB-FP20 Bearing Material



METAFRAM OIL IMPREGNATED SINTERED IRON BEARINGS

CHARACTERISTICS

- Similar to SINT A 50, impregnation group 1
- Maintenance-free bearing for general engineering applications
- Optimum performance under relatively light loads and high speeds
- Produced by powder metallurgy process and therefore suitable for complex shapes




AVAILABILITY

Non-standard parts made-to-order: plain cylindrical bushes, plain flanged bushes, non standard parts

APPLICATIONS

Industrial: FHP motor bearings, domestic appliances and hand tools

MICROSECTION



Cu 1 - 4 %
C < 0.25 %
Other < 2%
Rest Fe
Impregnation
group 1
(up to 80°C)

OPERATING PERFORMANCE		
Dry Go	ood (PTFE / MoS ₂)	
Oil lubricated	Good (Oil impregnated)	
Grease lubricated	Not recommended	
Water lubricated	Not recommended	
Process fluid lubricated	Not recommended	

BEARING PROPERTIES		UNITS	VALUE
GENERAL			
Maximum load, p	Static Dynamic	N/mm² N/mm²	45 8.0 - 22.5
Operating temperature	Min Max	°C	-180 / -5* 90 / 300*
Minimum density		g/cm³	5.6
Minimum apparent porosity		%	20
OIL IMPREGNATED			
Maximum sliding speed, U		m/s	0.1 - 4.0*
Maximum pU factor		N/mm ² x m/s	0.1 - 1.8*
Coefficient of friction, f			0.05 - 0.25*
RECOMMENDATIONS			
Shaft surface roughness, Ra		μm	≤ 0.2 - ≤ 0.3*
Shaft surface hardness		НВ	> 240 - > 355*

GGB-S016 Bearing Material



METAFRAM OIL IMPREGNATED SINTERED IRON BEARINGS

CHARACTERISTICS

- Maintenance-free bearing for general engineering applications
- Superior performance compared to GGB-FP20 under high loads and low speeds
- Produced by powder metallurgy process and therefore suitable for complex shapes




AVAILABILITY

Blanks are made-to-order

APPLICATIONS

Industrial: FHP motor bearings, domestic appliances and hand tools, heavy duty applications: construction equipment, railway equipment, military equipment

MICROSECTION



Cu 20 %
C 0.3 - 0.6 %
Other < 2%
Rest Fe

OPERATING PERFORMANCE		
Dry	Not applicable	
Oil lubricated	Good (Oil impregnated)	
Grease lubricated	Not recommended	
Water lubricated	Not recommended	
Process fluid lubricated	Not recommended	

BEARING PROPERTIES		UNITS	VALUE
GENERAL			
Maximum load, p	Static Dynamic	N/mm² N/mm²	120 60
Operating temperature	Min Max	°C	0 105
Minimum density		g/cm³	6
Minimum apparent porosity		%	16
OIL IMPREGNATED			
Maximum sliding speed, U		m/s	0.3
Maximum pU factor		N/mm ² x m/s	0.9
Coefficient of friction, f			0.05 - 0.15*
RECOMMENDATIONS			
Shaft surface roughness, Ra		μm	≤ 0.2*
Shaft surface hardness		НВ	> 355

GGB-SHB® Bearing Material



CASE HARDENED STEEL BEARINGS

CHARACTERISTICS

- For lubricated applications
- With plain or grooved sliding layer
- Suitable for grease lubrication
- Low rotation speed with high specific pressure







AVAILABILITY

Bearing forms available in standard dimensions:

- Plain cylindrical bushes

Non-standard parts made-to-order: bearings with various lubrication grooves, non-standard parts

APPLICATIONS

Industrial: Earth moving machinery, excavators and loaders, farming machinery, power harrows, ploughs and harvesters, grabs, buckets and grippers, hydraulic cylinders for the protection against wear of bottoms and eyelets, industrial washing machines, sliding guides for industrial presses, suction pumps, sliding seats, machine tools

MICROSECTION



Steel E410, E470 (20MnV6, AISI A381) acc. to EN 10305

OPERATING PERFORMANCE	
Dry	Poor
Oil lubricated	Good
Grease lubricated	Very good
Water lubricated	Not recommended
Process fluid lubricated	Depending on fluid

BEARING PROPERTIES		UNITS	VALUE
GENERAL			
Maximum load, p	Static Dynamic	N/mm² N/mm²	300 150
Tensile strength		N/mm²	550
Operating temperature	Min	°C	150
Density			7.8
Coefficient of linear thermal expansion		%	12
GREASE LUBRICATED			
Maximum sliding speed, U		m/s	0.1
Maximum pU factor		N/mm ² x m/s	1.5
Coefficient of friction, f			0.2
RECOMMENDATIONS			
Shaft surface roughness, Ra		μm	≤ 0.8
Shaft surface hardness		HRC	58 - 62

AuGlide® Bearing Material



BIMETAL LEAD-FREE PLAIN BEARINGS

CHARACTERISTICS

- Lead-free
- Machinable
- Design freedom customizable to meet specific indentation and shape needs
- Capable of supporting high specific loads and high temperatures
- Excellent fatigue strength under dynamic and shock load conditions
- Excellent wear resistance
- Suitable for hydrodynamic operation
- Suitable for oil and grease lubrication









AVAILABILITY

Bearing forms made-to-order: Cylindrical bushes and sliding plates with non-standard dimensions, RoHS customized bearing designs

APPLICATIONS

Automotive: Transmissions, king pin, truck brake caliper Industrial: Agricultural machinery, earth-movers, textile machinery, pneumatic equipment, mechanical handling and lifting equipment, hydraulic cylinders, offhighway equipment, and many more.

- Superior performance under oscillating movement
- Thin-wall construction permits compact bearing assembly
- Indents in the bearing surface provide a reservoir for grease and thus allow extended re-greasing





Poor
Good
Very good
Poor
Poor

BEARING PROPERTIES		UNITS	VALUE
GENERAL			
Maximum load, p	Static Dynamic	N/mm² N/mm²	300 140
Operating temperature	Min Max greased Max oil lubricated	°C °C	- 40 150 250
OIL LUBRICATED			
Maximum sliding speed, U		m/s	2.5
Maximum pU factor		$N/mm^2 x m/s$	2.8
Coefficient of friction, f	Greased Oil		0.05 - 0.12 0.04 - 0.12
RECOMMENDATIONS			
Shaft surface roughness, Ra	Normal	μm	≤ 0.8
Shaft surface hardness	Normal For longer service life		> 200 HB > 350 HB

SY Bearing Material



CHARACTERISTICS

- Bimetal bearing with steel backing and bronze overlay
- Particularly suitable for high specific loads with oscillating motion and low frequency
- Applicable in rough operation conditions
- High load capacity, very good resistance to fatigue strength at higher temperatures



AVAILABILITY

Bearing forms available in standard dimensions:

- Cylindrical bushes - Thrust washers

Bearing forms made-to-order: Cylindrical bushes and thrust washers with non-standard dimensions, sliding plates, customized bearing designs

APPLICATIONS

Industrial: Mechanical handling and lifting equipment, hydraulic cylinders, agricultural equipment, off highway equipment etc.

MICROSECTION



Steel Backing

OPERATING PERFORMANCE	
Dry	Poor
Oil lubricated	Good
Grease lubricated	Very good
Water lubricated	Poor
Process fluid lubricated	Poor

BEARING PROPERTIES		UNITS	VALUE
GENERAL			
Maximum load, p	Static Dynamic	N/mm² N/mm²	300 140
Operating temperature	Min Max greased Max oil lubricated	°C °C	-40 150 250
OIL IMPREGNATED			
Maximum sliding speed, U		m/s	2.5
Maximum pU factor		N/mm ² x m/s	2.8
Coefficient of friction, f	Greased Oil lubricated		0.05 - 0.12 0.04 - 0.12
RECOMMENDATIONS			
Shaft surface roughness, Ra		μm	≤ 0.8
Shaft surface hardness	Normal For longer service life	HB HB	> 200 > 350

SP Bearing Material



BIMETAL PLAIN BEARINGS TO STANDARD SAE 794

CHARACTERISTICS

- Bimetal bearing with steel backing and leaded bronze overlay
- For lubricated applications with plain sliding layer
- Suitable for oil and grease lubrication


AVAILABILITY

Bearing forms made-to-order: Cylindrical bushes, thrust washers, sliding plates, customized bearing designs

APPLICATIONS

Industrial: Mechanical handling and lifting equipment, machine slides, hydraulic cylinders, hydraulic motors, pneumatic equipment, medical equipment, textile machinery, agricultural equipment, etc.

MICROSECTION



CuPb26Sn2 consists of Approx. Cu 72 % Pb 26 %

OPERATING PERFORMANCE	
Dry	Poor
Oil lubricated	Good
Grease lubricated	Good
Water lubricated	Poor
Process fluid lubricated	Poor

BEARING PROPERTIES		UNITS	VALUE	
GENERAL				
Maximum load, p Stat Dynami		N/mm² N/mm²	250 120 -40 150 250	
Operating temperature Max greased Max oil lubricated		°C °C		
GREASED / OIL LUBRICATE	D			
Maximum sliding speed, U		m/s	2.5	
Maximum pU factor		N/mm ² x m/s	2.8	
Coefficient of friction, f Greased Oil lubricated			0.05 - 0.12 0.04 - 0.12	
RECOMMENDATIONS				
Shaft surface roughness, Ra		μm	≤ 0.4	
Shaft surface hardness	Normal For longer service life	HB HB	> 200 > 350	

GGB-DB® Bearing Material



CAST BRONZE BEARINGS WITH SOLID LUBRICANT INSERTS

CHARACTERISTICS

- Maintenance-free bearing material for heavy duty applications
- Excellent performance under high loads and intermittent operation
- Also available with graphite inserts for temperatures above 250°C

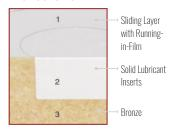


AVAILABILITY

Bearing forms made-to-order: Cylindrical bushes, flanged bushes, thrust washers, sliding plates, pintle bearings, half-bearings, axial and radial segment rings, self-aligning spherical bearings, customized bearing designs

APPLICATIONS

Industrial: Offshore industry, underwater equipment, bridges and civil engineering, iron and steel industry equipment, cranes and conveyors, deep and open cast mining equipment, construction and earthmoving equipment, etc.



OPERATING PERFORMANCE	
Dry	Good
Oil lubricated	Good
Grease lubricated	Good
Water lubricated	Good
Process fluid lubricated	Fair

BEARING PROPERTIES		UNITS	VALUE
GENERAL			
Maximum load, p	Static Dynamic	N/mm² N/mm²	200 100
Operating temperature	Min Max greased	°C °C	-50 350
DRY			
Maximum sliding speed, U		m/s	0,5
Maximum pU factor		N/mm ² x m/s	1,5
Coefficient of friction, f			0,05 - 0,18
RECOMMENDATIONS			
Shaft surface roughness, Ra		μm	0,2 - 0,8
Shaft surface hardness	Normal	НВ	> 200

UNI Self-Aligning Bearing Housing



SELF-ALIGNING PILLOW BLOCK BEARING HOUSING

CHARACTERISTICS

- Adjusting bearing for misalignment equalisation
- All-purpose as flange or pedestal bearing, suitable for high loads
- Self-aligning spheric avoids edge load to the bearing
- Adjustable up to ± 5°
- Spheric is secured against distortion
- Depending on choice of housing, spherics and bearings, simple to most demanding bearing solutions are possible
- For optimum design solutions, various bearings from the GGB product program are applicable



Housing Material: **GGG40** Spherical Material: **16MnCr5**

Corrosion-resistant material possible

AVAILABILITY

Made-to-order

APPLICATIONS

Industrial: Wind energy plants, car washes, cleaning machines, drum systems, bevelling equipment, handling systems, conveyor belts (pulleys), printing machines, heating and ventilation equipment, hoists, cranes, textile machinery, special machine engineering, bakery equipment, marine equipment

LOAD LIMIT VALUES	FOR RADIAL FORCES			
SIZE	BUSH ID	MAX RADIAL LOAD [N] (HOUSING)	MAX RADIAL LOAD [N] (BOLT)	MAX SHEAR OFF LOAD [N] (BOLT)
1	10 - 25	20 000	10 000	1 000
2	28 - 40	30 000	15 000	1 500
3	45 - 60	50 000	25 000	2 500
4	65 - 80	90 000	45 000	4 500
5	85 - 100	125 000	62 500	6 000

The given data for UNI bearing housings are valid for 12.9 screws (DIN EN 20898, part 1), since the housing stability exceeds the permissible load of the fixing screws.

MINI Self-Aligning Bearing Housing



Housing Material: **AIMgSi12** Spherical Material: **9SMn28K**

Stainless steel and other materials available

AVAILABILITY

Made-to-order

APPLICATIONS

Industrial: Wind energy plants, car washes, cleaning machines, drum systems, bevelling equipment, handling systems, conveyor belts (pulleys), printing machines, heating and ventilation equipment, hoists, cranes, textile machinery, special machine engineering, bakery equipment, marine equipment

SELF-ALIGNING PILLOW BLOCK BEARING HOUSING

CHARACTERISTICS

- Adjusting bearing for misalignment equalisation
- All-purpose as flange or pedestal bearing, suitable for high loads
- Self-aligning spheric avoids edge load to the bearing
- Adjustable up to ± 5°
- Spheric is secured against distortion
- Depending on choice of housing, spherics and bearings, simple to most demanding bearing solutions are possible
- For optimum design solutions, various bearings from the GGB product program are applicable

LOAD LIMIT VALUES	FOR RADIAL FORCES			
SIZE	BUSH ID	MAX RADIAL LOAD [N] (HOUSING)	MAX RADIAL LOAD [N] (BOLT)	MAX SHEAR OFF LOAD [N] (BOLT)
0	8 - 15	10 000	5 000	500

The permissible loads for MINI bearings housings are defined by the housing stability or the strength of the fixing screws (6mm diameter), depending on the load direction.

EXALIGN® Self-Aligning Bearing Housing





Corrosion-free and corrosion-resistant models possible

AVAILABILITY

Made-to-order

APPLICATIONS

Industrial: Wind energy plants, car washes, cleaning machines, drum systems, bevelling equipment, handling systems, conveyor belts (pulleys), printing machines, heating and ventilation equipment, hoists, cranes, textile machinery, special machine engineering, bakery equipment, marine equipment



CHARACTERISTICS

- Adjusting bearing for misalignment equalisation
- All-purpose as flange (EXALIGN® DF and FL) or pedestal bearing (EXALIGN® PB), suitable for high loads
- Self-aligning spheric avoids edge load to the bearing
- Adjustable up to ± 5°
- Spheric is secured against distortion
- Depending on choice of housing, spherics and bearings, simple to most demanding bearing solutions are possible
- For optimum design solutions, various bearings from the GGB product program are applicable

LOAD LIMIT VALUES FOR RADIAL FORC	CES	TYPE PB 2-HOLE PEDESTAL BEARING	TYPE FL/DF 4-HOLE / 2-HOLE Flange Bearing
SIZE	BUSH ID	MAX RADIAL LOAD [N]	MAX RADIAL LOAD [N]
1	10 - 15	4 250	3 750
2	20 - 25	7 700	5 900
3	30	9 500	8 000
4	35 - 40	17 000	11 000
5	45	23 000	12 000
6	50	25 000	14 500
7	55 - 60	30 000	16 000
8	70 - 75	38 000	17 000
9	80 - 85	45 500	27 000
10	90 - 100	74 500	30 500

Bearing Application Data Sheet



Please complete the form below and share it with your GGB sales engineer or send it to: **greatbritain@ggbearings.com**

DATA FOR BEARI	NG DESIGN CALCUI	LATION					
Application:							
Project/No.:		Quantity:		New De	esign	Exis	ting Design
Steady load	Rotating load	Rotational move	ement	Oscillat	ing movement	Line	ar movement
BEARING TYPE		DIMENSIONS [MM]			FITS & TOLERAN	ICES	
		Inside diameter	Di		Shaft	D,	
Cylindrical bush	<u>B</u> →	Outside diameter	Do		Bearing housing	D _H	
DUSII	<u> </u>	Length	В				
	ان ان ا	Flange Diameter	D _{fl}		OPERATING ENV		Г
		Flange thickness	B _{fl}		Ambient temperatu	re T _{amb} [°]	
		Wall thickness	S _T		Bearing housing ma	aterial	
	<u> </u>	Length of slideplate	L		Housing with good	d heating tran	sfer properties
_		Width of slideplate	W		Light pressing or in	nsulated hou	sing with poor
Flanged bush	B	Thickness of slideplate	Ss		heat transfer prop		
	→ □ □ □ □ □ □ □ □ □ □ □ □ □ □ □ □ □ □ □	LOAD		Non metal housing with poor heat transfer properties			
<u> </u>		Static load			Alternate operatio		d drv
		Dynamic load					a ary
D°		Axial load F	[N]		LUBRICATION		
		Radial load F	[N]		Dry		
<u> </u>	<u> </u>				Continuous lubrica	ation	
		MOVEMENT			Process fluid lubri	cation	
Thrust washer	S _T		[1/min]		Initial lubrication of	only	
	-		J [m/s]		Hydrodynamic cor	nditions	
			s [mm]		Process fluid		
	Ţ	Frequency of stroke [1/min]			Lubricant		
	ا ا ا	Oscillating of occidence of the cycle	ф [°]		Dynamic viscosity η[mPas]		
	↓	$\begin{pmatrix} 2 \\ 1 \end{pmatrix} \begin{pmatrix} 4 \\ 4 \end{pmatrix}$	(2) 1 4 3		0=5,40=1,015		
					SERVICE HOURS		
		<u> </u>			Continuous operation		
Slideplate		Osc. frequence N _{osz} [[1/min]		Intermittent operation	on	
$\infty_{\infty}^{\!$		MATING SURFACE			Operating time		
<u>√</u>		Material			Days per year		
↑	L	Hardness H	B/HRC		SERVICE LIFE		
_		Surface finish F	Ra [µm]		Required service life	e L _H [h]	
≥			'				
<u> </u>		OUOTOMED INCODMA	FION				
		CUSTOMER INFORMAT					
Special parts (s	ketch)	Company					
(0	- /	Street					
		City / State / Province /	Post Code				
		Telephone					
		·					
		Name					

Product Information

GGB gives an assurance that the products described in this document have no manufacturing errors or material deficiencies.

The details set out in this document are registered to assist in assessing the material's suitability for the intended use. They have been developed from our own investigations as well as from generally accessible publications. They do not represent any assurance for the properties themselves.

Unless expressly declared in writing, GGB gives no warranty that the products described are suited to any particular purpose or specific operating circumstances. GGB accepts no liability for any losses, damages or costs however they may arise through direct or indirect use of these products.

GGB's sales and delivery terms and conditions, included as an integral part of quotations, stock and price lists, apply absolutely to all business conducted by GGB. Copies can be made available on request.

Products are subject to continual development. GGB retains the right to make specification amendments or improvements to the technical data without prior announcement.

Edition 2024 (This edition replaces earlier editions which hereby lose their validity).

STATEMENT REGARDING LEAD CONTENT IN GGB PRODUCTS & EU DIRECTIVE COMPLIANCE

For shipments to or within the EU: All products with this part number contain lead (CAS no: 7439-92-1) at a concentration greater than 0,1% (w/w). There are no necessary actions at this time, as these products are not expected to be of concern under normal safe usage providing customary workplace safety and hygiene practices are followed, including but not limited to wearing protective gloves to avoid skin contact and always washing your hands after handling these products, especially before eating, drinking, or smoking. When cutting, machining, or thermal operations (e.g. laser cutting, thermal processing, etc.) are performed on this material or components, additional precautions and safety practices must be followed. These additional precautions include but are not limited to: utilization of proper respiratory protection, avoidance of ingestion and inhalation, prolonged skin and eye contact, and proper handling, storage, and disposal of the products. In case you have further questions, please do not hesitate to contact us. Always follow local legal requirements.

FABRICATION

At temperatures up to 250°C the polytetrafluroethylene (PTFE) present in the lining material is completely inert so that even on the rare occasions in which DP4, DP4-B, DP10 or DP11 bushes are drilled or sized after assembly there is no danger in boring or burnishing.

At higher temperatures however, small quantities of toxic fumes can be produced and the direct inhalation of these can cause an influenza type of illness which may not appear for some hours but which subsides without after-effects in 24-48 hours.

Such fumes can arise from PTFE particles picked up on the end of a cigarette. Therefore smoking should be prohibited where DP4, DP4-B, DP10 or DP11 are being machined.

GGB®, DP4®, DP4-B, DU®, DU-B, DP10, DP11, DP31, DX®, DX®10, HI-EX®, DTS10®, DS, EP®, EP®12, EP®15, EP®22, EP®30, EP®43, EP®44, EP®63, EP®64, EP®73, EP®79, FLASH-CLICK, KA Glacetal, Multilube, GAR-MAX®, GAR-FIL, HSG, MLG, HPM, HPMB®, HPF, GGB-MEGALIFE® XT, Multifil, SBC with GAR-MAX®, SBC with HSG, GGB-CSM®, GGB-CBM®, GGB-BP25, GGB-FP20, GGB-SHB®, GGB-SO16, AuGlide®, SY, SP, GGB-DB®, UNI, MINI and EXALIGN® are registered trademarks or trademarks, as the case may be, of GGB and its affiliates.

Any use of GGB's trademarks without GGB's prior written permission is strictly prohibited.

©2024 GGB. All rights reserved.









GGB UK

Subsidiary of GGB Heilbronn GmbH Ochsenbrunnenstraße 9 D-74078 Heilbronn | Germany Tel. +44 749 609 7815 www.ggbearings.com



PP100ENG04-24UK